

A Neighbourhood to Make Your Mark

NEW CROSS

– C E N T R A L –

MANCHESTER





Contents

Page:	
-------	--

Welcome to New Cross Central

Apartments, townhouses and penthouses in a vibrant new district

2 Location

New Cross Central is perfectly positioned to explore Manchester

10

The neighbourhood

An insight into the community around New Cross Central

14

An introduction

Whatever your lifestyle, New Cross Central is designed for individuality

16

Creating a new benchmark

Discover how New Cross Central has set the bar high for residential properties

18

Your unique backdrop

Our rooftop terraces give you the best backdrops of the city

24

View the floorplans

Discover the layout of the townhouses with our dedicated floorplans

30

Explore the floorplates

View where each apartment sits with the floorplates of New Cross Central

42

Specification

Explore the detailed townhouse and apartment specification.

6 New Cross Central 7



A new kind of neighbourhood

Above: Computer generated image of the courtyard at New Cross Central

Right: Image shows existing and proposed development in New Cross

Welcome to New Cross Central. Vibrant new homes with community at its heart.

Located at the centre of an up-and-coming, exciting quarter of Manchester, New Cross is a neighbourhood full of personality and individuality. A place to make your mark. New Cross Central is inspired by the history and character of Manchester. Homes are housed in a robust red brick exterior paying homage to the iconic buildings around the city. Inside, there are exposed concrete walls that are influenced by the raw beauty of industrial Manchester.

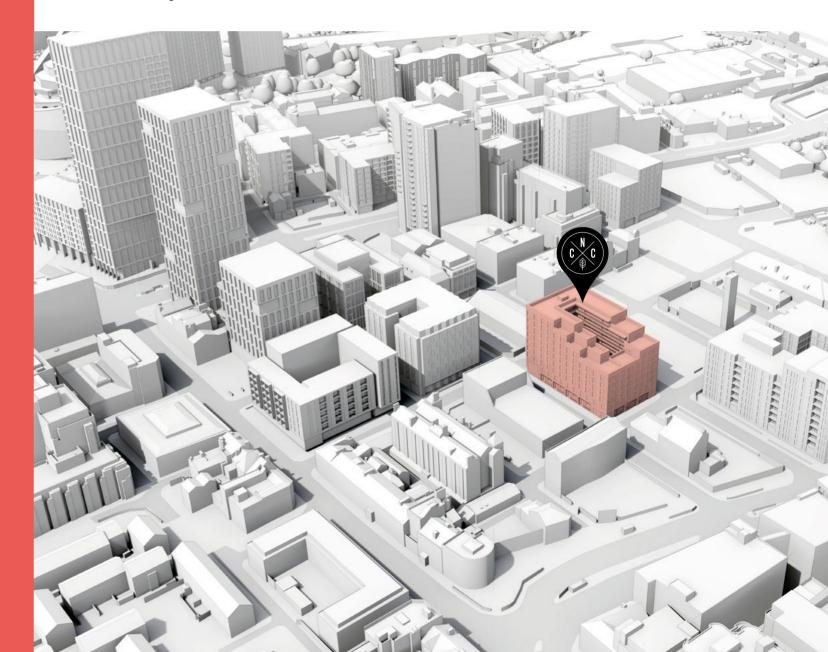
With 1 and 2 bedroom apartments, 3 bedroom townhouses and unique penthouses for sale, the choice is yours for your new home in New Cross.

Manchester's new quarter

The district of New Cross was once the centre of production for Penny Broadsides in the 18th and 19th century. It will now be transformed into one of the most exciting new neighbourhoods in Manchester once again, making it a hub of activity.

The New Cross development strategy set out by Manchester City Council will see hundreds of apartments and townhouses that will regenerate and transform one of the last undeveloped parts of the city centre. New Cross will create a new public space, improved walking and transport links and seamlessly knit the area into the growth and expansion of the city centre.

New Cross is the last piece of the Manchester city centre jigsaw, creating an opportunity unlike any other. New Cross Central will be at the heart of this transformation.



A place to make your mark

New Cross Central is perfectly positioned to explore the cultural highlights of Manchester. You can be in the heart of the Northern Quarter in less than a five-minute walk. From there, you're spoilt for choice with independent shops, restaurants and bars to pick from.

Computer generated image of New Cross Central

Up-and-coming Ancoats is right on your doorstep too, with everything from co-working spaces, to pizzerias and breweries. New Cross Central doesn't just have exciting surroundings, the vision is to create a new neighbourhood. A place that is community-focused, with events that make residents from neighbouring districts come to visit. Known as Manchester's creative hub, the streets are bustling with modern street art, incredible architecture and independent traders.

Far enough away from the hustle and bustle of the centre but only a 10 minute walk away from Manchester's major travel routes, The Northern Quarter is the perfect place to work. From creative agencies to solicitors, Manchester welcomes all. If you're a new start up, then we have plenty of co-working spaces for you to choose from, and for larger companies, we have stunning, red brick buildings that span over several floors.





Average Distances.

Transport:	
Victoria Train Station	7 minutes
Piccadilly Gardens Tram	8 minutes
Exchange Square Tram	10 minutes
St Peter's Square Tram	14 minutes
Piccadilly Train Station	15 minutes

Selected Destinations:

1. Mackie Mayor	3 minutes
2. Porter & Cole	3 minutes
3. Marble Arch	5 minutes
4. Northern Flower	5 minutes

Areas:

Northern Quarter	5 minutes		
Ancoats	7 minutes		
Deansgate	13 minutes		
Spinningfields	20 minutes		

*Based on average walking times

A glance at the vibrant community spirit and your new neighbours.





Marble Arch

The Marble Arch is an award-winning pub that's right on your doorstep. An old fashioned boozer with modern events means there's always something happening at The Marble Arch. From food and beer pairings to quizzes and parties, Marble Arch has it all.

The pub's famous for its sloping floor and its own Marble beers, which can make an interesting combination!

Dogs and children are both welcome too, making it a wholesome offering just a five-minute walk away from New Cross Central.

Northern Flower

Northern Flower is the original Northern Quarter boutique flower shop. Run by a small team of dedicated florists with 18 years of experience between them, people love Northern Flower.

It's an intimate, friendly, potting shed style, boutique flower shop. Filled with unusual plants in quirky containers, Northern Flower supplies the best quality cut flowers and selection of gifts.



"Porter + Cole is all about local and passionate people coming together, it's a hub for people that we consider our Porter + Cole family - it's a nice community space"

Billee Williams, Co-owner of Porter + Cole



Porter + Cole is a beautiful coffee lounge, bar and lifestyle store based in The Northern Quarter. Inspired by owners Billee and Ronnie's travelling around the world, Porter + Cole has everything for café connoisseurs.

From locally roasted artisan coffee, select wines and drinks to delicious meals and scrumptious cakes. Not only that, they have a globally curated selection of stylish homewares, gifts and accessories.

With a keen eye for interior design, Porter + Cole has been styled for almost any occasion. A quick coffee and cake, a luxury dining and drinks experience or even a place for weddings or workshops.

With dishes from all around the world on the menu and a Parisian trained patisserie chef, there's plenty to sink your teeth into.





Mackie Mayor

Mackie Mayor has legendary status in Manchester. An 1858 Grade II listed market building, the cosmopolitan food hall is right on the edge of Northern Quarter, and just a stone's throw away from New Cross Central.

From tacos to toasties, pizza, fresh fish, coffee shops and a brewery - it's the perfect spot for breakfast, lunch and dinner. With so much to try, plus special events like yoga and brunch, this is a place for repeat visits.



12 New Cross Central New Cross Central New Cross Central

Prime city location


Manchester Town Hall

Market Street

Corn Exchang

Manchester Arena

Victoria Station



Piccadilly Gardens

The Hilto Hotel Arndale Shopping Centre

Shudehill Tram Stop

The Co-op Headquarters

New Cross Central

Unique homes that stand out from the crowd


Computer generated image of the townhouses

The distinct building designed by award winning architects Hawkins\Brown stands out from the crowd.

The unique architectural design offers a place to live, work and play for all. Designed with community in mind, the double-height entrance space will form a high-quality shared area for residents to socialise.

More than your average apartment building, New Cross Central has been designed to take advantage of natural light. All homes are dual aspect, allowing you to see views in more than one direction. Each home has its front door opening to the sky, so residents can feel the peace of a residential street in a city location.





Centred around community.


Centred on creating a neighbourhood, there are plenty of ideal spaces for residents to relax and socialise in. Whether it's getting to know each other in the urban oasis of the communal landscaped courtyard, or having a quick catch-up in the spacious entrance lobby. New Cross Central provides the space for a harmonious community.

A place for individuals.

The townhouses open onto a private garden, a great place to socialise with friends and neighbours whilst soaking up the sun. Apartments overlook the central courtyard, the hub of New Cross Central's residential community. The roof terraces take advantage of the sun and have views back to the city centre, making the terraces a great place for entertaining.

These stunning new apartments provide owners with stylish, contemporary living as part of this thriving community, New Cross Central is the perfect place to call home.

Computer generated image of the apartments



An oasis for the like-minded

Homes at New Cross Central have been designed around a serene landscaped courtyard.

The carefully selected planting and central feature tree will provide a year-round burst of nature for all residents. With front doors opening to the sky, a walk through the courtyard is a perfect way to start your day.

Positioned planting will guide people through the area and frame views for residents, allowing the courtyard to become a hub for the residential community.

The courtyard's colour palette provides natural, earthy tones that form a neutral backdrop for residents to add their own personal touch.







Quality interiors with a personal touch

walls and ceilings, with high-quality interior finishes. These include the gorgeous wood floors and natural quartz worktops. Bathrooms feature crafted wall tiling and brass taps, while master bedrooms have pendant lamps and walk-in wardrobes. All homes have an abundance of natural light, and residents can add a personal touch by picking a light or dark colour palette to suit their taste.

New Cross Central blends ultra-modern style and raw beauty. A combination of exposed concrete

Above: Computer generated image of bedroom Left: Computer generated image of bathroom



3 Bedroom Townhouse (Type 1)

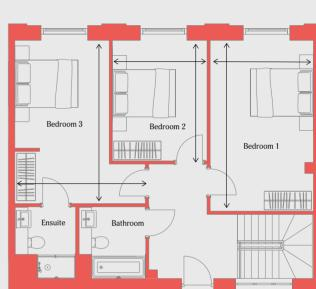
Ground Floor



3 Bedroom Townhouse (Type 2)



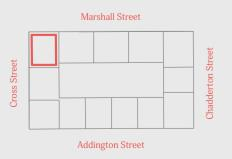
Ground Floor



First Floor

Private Terrace

Plot Locator & Dimensions



Area	
Living/Dining Room	7.61 × 9.29 M
Bedroom 1	3.88 × 4.46 M
Bedroom 2	3.88 × 3.40 M
Bedroom 3	3.88 × 2.88 M
Total Internal Area	127 sqm/1367 sqft

Plot Locator & Dimensions



Area	
Living/Dining Room	9.38 × 5.30 M
Bedroom 1	3.27 × 5.42 M
Bedroom 2	3.00 × 3.82 M
Bedroom 3	4.14 × 5.18 M
Total Internal Area	134.5 sqm/1448 sqft



3 Bedroom Townhouse (Type 3)



Ground Floor

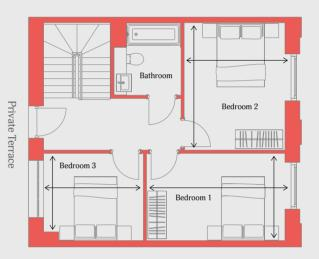


3 Bedroom Townhouse (Type 4)





First Floor

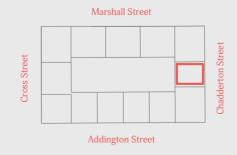


Plot Locator & Dimensions



Area	
Living/Dining Room	7.55 × 7.02 M
Bedroom 1	3.91 × 4.43 M
Bedroom 2	2.93 × 3.40 M
Bedroom 3	3.88 × 2.86 M
Total Internal Area	124.16 sqm/1337 sqft

Plot Locator & Dimensions



Area	
Living/Dining Room	4.84 × 6.76 M
Bedroom 1	4.36 × 2.75 M
Bedroom 2	3.17 × 4.01 M
Bedroom 3	3.14 × 2.75 M

Total Internal Area

97.79 sqm/1053 sqft

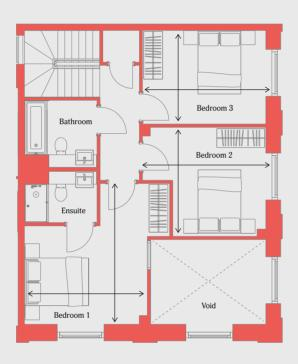


3 Bedroom Townhouse (Type 5)



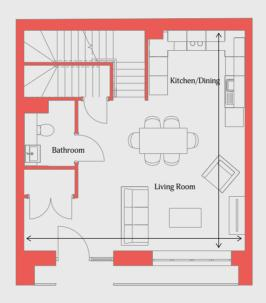


First Floor



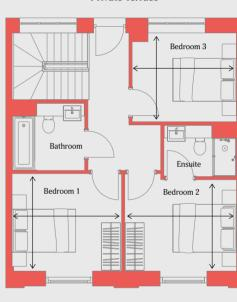
3 Bedroom Townhouse (Type 6)

Ground Floor



First Floor

Private Terrace



Plot Locator & Dimensions



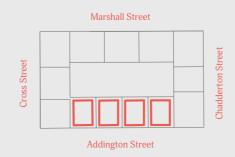
		 		,
ţ				Chadderton Street
Cross Street				ı Stı
s St				rtor
ros				ldei
O				hac
				0

Addington Street

Marshall Street

Area	
Living/Dining Room	7.59 × 7.05 M
Bedroom 1	3.87 × 4.43 M
Bedroom 2	3.88 × 3.43 M
Bedroom 3	3.88 × 2.95 M
Total Internal Area	125.3 sqm/1349 sqft

Plot Locator & Dimensions



*	_
(_

Area	
Living/Dining Room	6.96 × 6.94 M
Bedroom 1	3.39 × 3.07 M
Bedroom 2	3.52 × 2.88 M
Bedroom 3	3.28 × 2.79 M
Total Internal Area	99.18 sqm/1067 sqft

The Townhouses

Ground Floor

The ground floor floorplate shows the entrance to New Cross Central and the communal residents lounge.

The townhouses are accessed through individual front doors with access to the ground floor of each townhouse. The bedrooms of the townhouses are located on the first floor.

The ground floor is also used for bike storage, bin stores and parcel delivery.





32 New Cross Central 33

The Townhouses & Apartments

First Floor

Located on the first floor are the bedrooms of the townhouses. Apartment type 2A is also located on this floor.

Area		
2A Type 2A - Two Bedroom Apartment		
Living/Dining Room	4.32 × 7.55 M	
Bedroom 1	2.81 × 5.18 M	
Bedroom 2	2.70 × 3.82 M	
Total Internal Area	71.97 sqm/775 sqft	



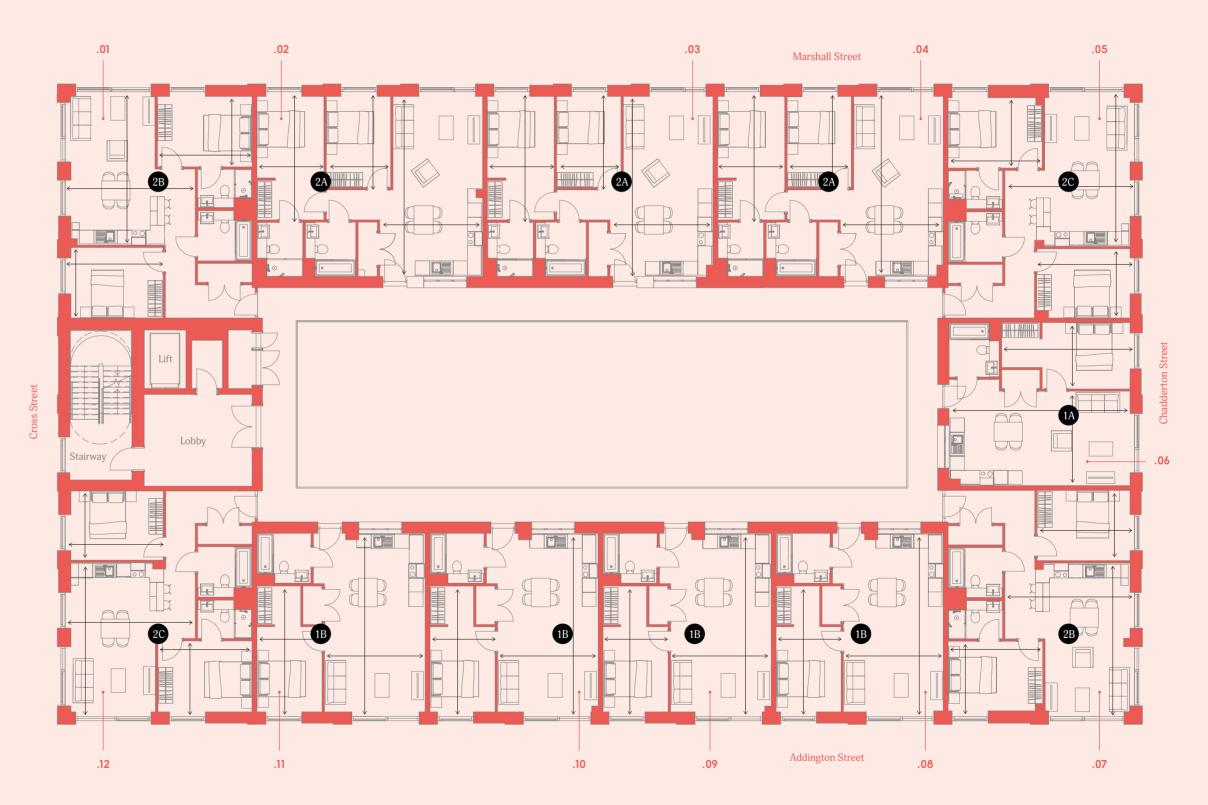
Addington Street





The Apartments 2nd - 5th Floors

Area			
1A Type 1A - One Bedroom Apartment			
Living/Dining Room	7.60 × 3.96 M		
Bedroom 1	5.39 × 2.78 M		
Total Internal Area	52.38 sqm/564 sqft		
1B Type 1B - One Bedroom Apar	1B Type 1B - One Bedroom Apartment		
Living/Dining Room	4.23 × 7.50 M		
Bedroom 1	2.74 × 5.29 M		
Total Internal Area	53.60 sqm/577 sqft		
2A Type 2A - Two Bedroom Apartment			
Living/Dining Room	4.32 × 7.55 M		
Bedroom 1	2.81 × 5.18 M		
Bedroom 2	2.70 × 3.82 M		
Total Internal Area	71.97 sqm/775 sqft		
2B Type 2B - Two Bedroom Apa	2B Type 2B - Two Bedroom Apartment		
Living/Dining Room	5.22 × 6.24 M		
Bedroom 1	3.97 × 2.95 M		
Bedroom 2	3.87 × 2.95 M		
Total Internal Area	72.51 sqm/780 sqft		
20 Type 2C - Two Bedroom Apartment			
Living/Dining Room	5.25 × 6.24 M		
Bedroom 1	3.90 × 2.90 M		
Bedroom 2	3.96 × 2.95 M		
Total Internal Area	72.28 sqm/778 sqft		





The Apartments

6th Floors

Area	Sq m	
1B Type 1B - One Bedroom Apartment		
Living/Dining Room	4.23 × 7.50 M	
Bedroom 1	2.74 × 5.29 M	
Total Internal Area	53.60 sqm/577 sqft	
2A Type 2A - Two Bedroom Apartment		
Living/Dining Room	4.32 × 7.55 M	
Bedroom 1	2.81 × 5.18 M	
Bedroom 2	2.70 × 3.82 M	
Total Internal Area	71.97 sqm/775 sqft	
2B Type 2B - Two Bedroom Apartment		
Living/Dining Room	5.22 × 6.24 M	
Bedroom 1	3.97 × 2.95 M	
Bedroom 2	3.87 × 2.95 M	
Total Internal Area	72.51 sqm/780 sqft	
2C Type 2C - Two Bedroom Apartment		
Living/Dining Room	5.25 × 6.24 M	
Bedroom 1	3.90 × 2.90 M	
Bedroom 2	3.96 × 2.95 M	
Total Internal Area	72.28 sqm/778 sqft	
2F Type 2F - Two Bedroom Apa		
Living/Dining Room	3.59 × 6.24 M	
Bedroom 1	3.95 × 2.95 M	
Bedroom 2	3.91 × 3.01 M	
Total Internal Area	73.71 sqm/793 sqft	
26 Type 2G - Two Bedroom Apartment		
Living/Dining Room	9.33 × 3.79 M	
Bedroom 1	3.81 × 3.56 M	
Bedroom 2	3.08 × 3.61 M	
Total Internal Area	81.04 sqm/872 sqft	





The Apartments 7th Floor

Area		
1B Type 1B - One Bedroom Apartment		
Living/Dining Room	4.23 × 7.50 M	
Bedroom 1	2.74 × 5.29 M	
Total Internal Area	53.60 sqm/577 sqft	
2A Type 2A - Two Bedroom Apartment		
Living/Dining Room	4.32 × 7.55 M	
Bedroom 1	2.81 × 5.18 M	
Bedroom 2	2.70 × 3.82 M	
Total Internal Area	71.97 sqm/775 sqft	
2B Type 2B - Two Bedroom Apartment		
Living/Dining Room	5.22 × 6.24 M	
Bedroom 1	3.97 × 2.95 M	
Bedroom 2	3.87 × 2.95 M	
Total Internal Area	72.51 sqm/780 sqft	
2C Type 2C - Two Bedroom Apo	2C Type 2C - Two Bedroom Apartment	
Living/Dining Room	5.25 × 6.24 M	
Bedroom 1	3.90 × 2.90 M	
Bedroom 2	3.96 × 2.95 M	
Total Internal Area	72.28 sqm/778 sqft	
2G Type 2G - Two Bedroom Ap		
Living/Dining Room	9.33 × 3.79 M	
Bedroom 1	3.81 × 3.56 M	
Bedroom 2	3.08 × 3.61 M	
Total Internal Area	81.04 sqm/872 sqft	
2H Type 2H - Two Bedroom Apartment		
Living/Dining Room	3.66 × 7.55 M	
Bedroom 1	2.81 × 5.18 M	
Bedroom 2	2.70 × 3.82 M	
Total Internal Area	72.09 sqm/776 sqft	





The Apartments 8th Floor

Area		
2A Type 2A - Two Bedroom Apartment		
Living/Dining Room	4.32 × 7.55 M	
Bedroom 1	2.81 × 5.18 M	
Bedroom 2	2.70 × 3.82 M	
Total Internal Area	71.97 sqm/775 sqft	
2B Type 2B - Two Bedroom Apartment		
Living/Dining Room	5.22 × 6.24 M	
Bedroom 1	3.97 × 2.95 M	
Bedroom 2	3.87 × 2.95 M	
Total Internal Area	72.51 sqm/780 sqft	
2C Type 2C - Two Bedroom Apartment		
Living/Dining Room	5.25 × 6.24 M	
Bedroom 1	3.90 × 2.90 M	
Bedroom 2	3.96 × 2.95 M	
Total Internal Area	72.28 sqm/778 sqft	
2G Type 2G - Two Bedroom Apo		
Living/Dining Room	9.33 × 3.79 M	
Bedroom 1	3.81 × 3.56 M	
Bedroom 2	3.08 × 3.61 M	
Total Internal Area	81.04 sqm/872 sqft	
2H Type 2H - Two Bedroom Apartment		
Living/Dining Room	3.66 × 7.55 M	
Bedroom 1	2.81 × 5.18 M	
Bedroom 2	2.70 × 3.82 M	
Total Internal Area	72.09 sqm/776 sqft	







The specification

All apartments and townhouses:

• Operable windows to all apartments and townhouses

Entrance area:

- Video door entry system
- Spy hole to apartment front door
- Solid core entrance door with multipoint locking system
- Coat closet/storage

Living Area:

- Open plan living area
- Feature exposed concrete wall and ceiling (depending on home type)
- Recessed LED lighting or LED track lighting (depending on home type)
- Full height feature windows (or terrace door dependant on home type)
- Telephone and TV point to living area (Satellite and broadband enabled subject to purchase subscription)

Kitchens:

- High quality fully fitted base and wall mounted units, doors and soft closing hinges
- Solid surface worktop
- Sink with brass finish mixer tap
- Concealed LED lights below wall mounted units
- Integrated electric oven and hob with extractor hood
- Integrated dishwasher
- Integrated fridge/freezer
- Freestanding washer dryer in utility cupboard
- Two kitchen colour choices (subject to build stage)

Bedroom:

- Feature exposed concrete wall and ceiling (depending on home type)
- Recessed wardrobe area (depending on home type)

Bathrooms:

- Contemporary white steel enamel bath with fitted brass shower above bath and glass shower screen
- White ceramic floor mounted WC with concealed cistern
- White ceramic wash hand basin with brass finish mixer tap
- Electric heated towel rail
- Fully tiled floor and partially tiled walls
- Recessed LED spot lighting
- Shaver point
- Mirrored cabinet with lighting above sink
- Two-bathroom colour choices (subject to build stage)

Shower rooms:

- Walk in shower with Crittal style screen (depending on home type)
- Fitted brass shower
- White ceramic WC with concealed cistern
- White ceramic wash hand basin with brass mixer tap
- Electric heated towel rail
- Fully tiled floors with partially tiled walls
- Shaver point
- Recessed LED spotlighting
- Mirrored cabinet with lighting above sink

Flooring and Doors

- Tiled flooring to bathrooms
- High quality wood flooring to living areas and kitchen
- Solid core internal doors

Heating

- Hot water storage cylinder
- Electric heating throughout


General

- Integrated building and individual apartment fire detection and sprinkler system
- Mains connected smoke alarm

Common areas and entrance lobby

- Secure main entrance doors with video entry system
- Secure courtyard garden maintained by service charge
- Passenger lifts to all levels
- Lockable cycle storage
 (1 per apartment/townhouse)
- *Specifications detailed here should be taken as indicative only, final specifications will be confirmed at point of exchange of contracts with your solicitor.

Floorplate Disclaimer: Floorplans are intended to give a general indication of the proposed floor layout and refer to approximate measurements only. All stated dimensions are measured from the arrow points. You are strongly advised not to order any carpets, appliances or any other goods which depend on accurate dimensions before carrying out a check measure within your reserved plot following build completion. Final layouts and areas may change before completion. Total apartment area is given in NSA (Net Sales Area) and subject to a tolerance of +-5%. The provisions of the sale contract as to variations and tolerances shall prevail.



About Far East Consortium

Far East Consortium International Limited (FEC) is a global developer. With over 40 years experience, FEC is also an operator of residential, hospitality and commercial ventures.

Expanding from its Hong Kong roots, FEC has launched operations in ten countries - all with a particular focus on mixed-use and residential developments.

Since 2011, FEC has invested heavily in its UK and mainland Europe developments. With its UK headquarters in London and a regional office in Manchester, FEC has over £600m committed expenditure to its UK sites.

Manchester sites include Meadow-Side, a collection of 756 high specification residential apartments, penthouses and townhouses. FEC is also the Joint Venture partner of Manchester City Council and will develop the Northern Gateway. A regeneration scheme which will deliver up to 15,000 new residential homes and bring significant growth to the city.

In London, FEC redevelopments include the iconic Hornsey Town Hall in London's Crouch End, Dorsett Shepherd's Bush and City hotels. Plus, Consort Place, a mixed-use development located in Canary Wharf, a collection of residential units alongside a hotel, school and health centre.

"All of us here at FEC are really excited to be part of this new homes offering. The design, specification and fantastic location make this a really special and one of a kind residential living opportunity. Our dedicated sales team are passionate about the product and are on hand to provide all of the information our valued customers require."

Image of FEC development, MeadowSide

New Cross Central















Lifestyle images in the surrounding area including Northern Quarter and Ancoats



All enquiries: info@newcrosscentral.com

Visit: newcrosscentral.com

Call: 0161 5097801



@newcrosscentral







Misrepresentation Act

FEC Development Management Ltd is appointed development manager of New Cross Central, 56 Marshall Street, Manchester M4 5FU by the owner Northern Gateway (FEC) No.9 Ltd (an FEC company incorporated in the Second Floor Northern Assurance Building, Princess Street, Manchester M24DN and trading address is at Ground Floor, 12 Stanhope Gate, London, W1K 1AW, England. Northern Gateway (FEC) No.9 Ltd reserves the right to amend any of the specifications at any time at its absolute discretion as necessary and without any notice. Northern Gateway (FEC) No.9 Ltd assumes no responsibility and shall not be liable to any person for any loss, damage or expense caused by reliance on the information as a broad indicative guide only and accuracy cannot be guaranteed and no representation or warranty is made in that regard. This brochure and the information contained in it does not in any way constitute or form and layouts of the development and apartments are indicative only and may change. The specification of the apartments is the anticipated specification at the date this brochure was prepared, but may be subject to change. Dimensions shown are approximate sizes only and actual sizes may be different once constructed. Contract specifications and dimensions

may also be changed in accordance with permitted variances under the apartment sale contracts, although it is not anticipated that overall apartment sizes will vary by more than 5%. Furniture, wallcoverings, floor coverings, feature lighting and other fixtures shown in the CGIs and photographs are not included in sales and may differ. Consort Place and building names are marketing names only and will not necessarily form part of the approved postal address. All information regarding prospective non-residential occupiers represents current intention only and the final identity and/or nature of the occupiers may change. The facilities and services may not be available at the date of completion. Neither the agents nor any person in their employ has any authority to make or give any representation, warranty or guarantee (whether written or oral) in respect of or in relation to the development (or any parts of it). Prospective purchasers should satisfy themselves regarding the accuracy of the brochure and we recommend prospective purchasers visit and inspect the development site to understand its relationship to the surrounding area. February 2020

Floorplate Disclaime

Floorplans are intended to give a general indication of the proposed floor layout and refer to approximate measurements only. All stated dimensions are measured from the arrow points. You are strongly advised not to order any carpets, appliances or any other goods which depend on accurate dimensions before carrying out a check measure within your reserved plot following build completion. Final layouts and areas may change before completion. Total apartment area is given in NSA (Net Sales Area) and subject to a tolerance of +-5%. The provisions of the sale contract as to variations and tolerances shall prevail.



NEW CROSS -CENTRALMANCHESTER