

GREEN PARK VILLAGE | READING


THE WATERSIDE COLLECTION





THE WATERSIDE COLLECTION







Just minutes from central Reading, Bankside Gardens is where contemporary urban living meets the natural environment. This design-led development of chic 1 and 2 bedroom apartments is set beside a beautiful lake, surrounded by acres of parkland, and also offers residents a host of excellent facilities. At Bankside Gardens, style, connectivity and relaxation go hand in hand.



GREEN PARK VILLAGE | READING

THE WATERSIDE COLLECTION

COOL. CALM. CONNECTED.



WELCOME TO BANKSIDE GARDENS





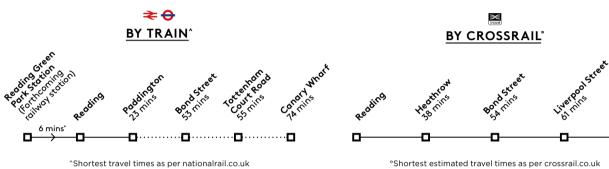
B PERFECTLY PLACED.

Superbly connected contemporary apartments in the lakeside environment of Green Park, Reading.

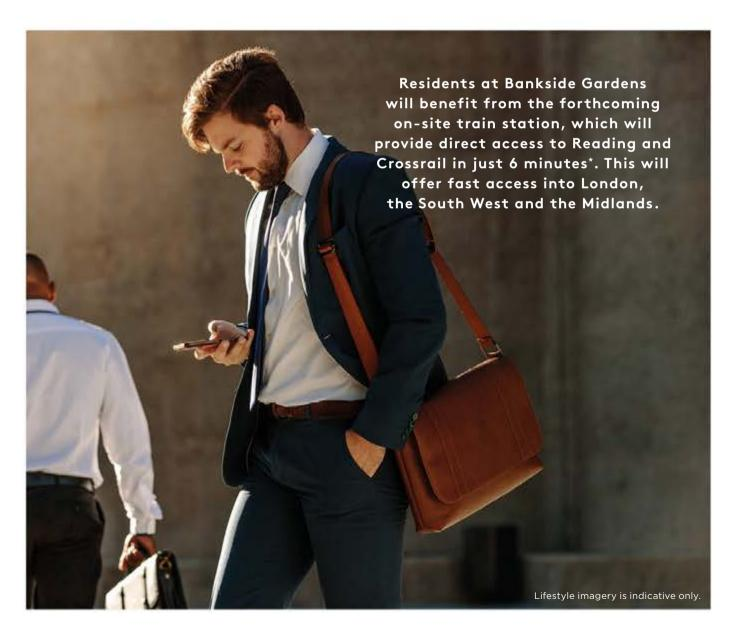


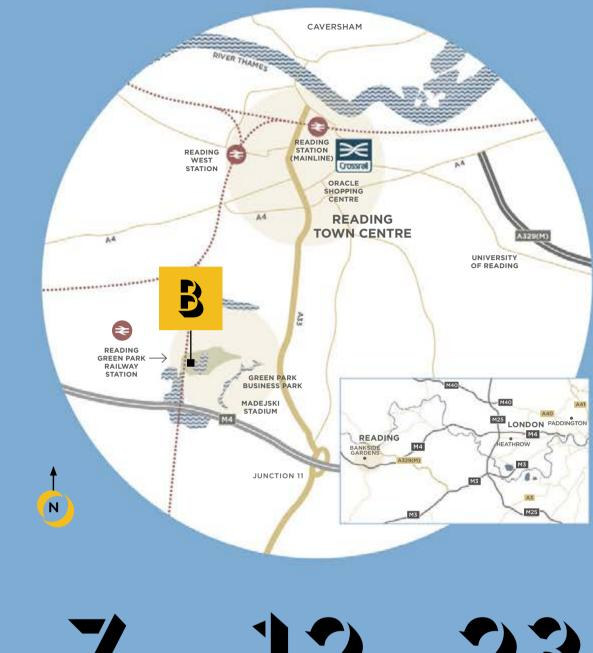


Whether it's by rail, car, bus or bike, Bankside Gardens offers easy links to Reading, London and further afield.



^Shortest travel times as per nationalrail.co.uk *Train time is approximate only. Source: Thames Valley Berkshire Update March 2018.





MINUTES BY CAR TO M4 FOR LONDON AND THE WEST[†]

With easy road access directly onto the A33 and with quick connections to the M3, M4, M25 and Heathrow, Bankside Gardens is perfectly placed.

Reading has an extensive bus network which services several stops within Green Park and also benefits from its own 'Ready Bike' cycle hire scheme offering 200 bikes available for use throughout the town at 29 docking stations, including Green Park.



MINUTES BY BUS TO READING TOWN CENTRE[†]

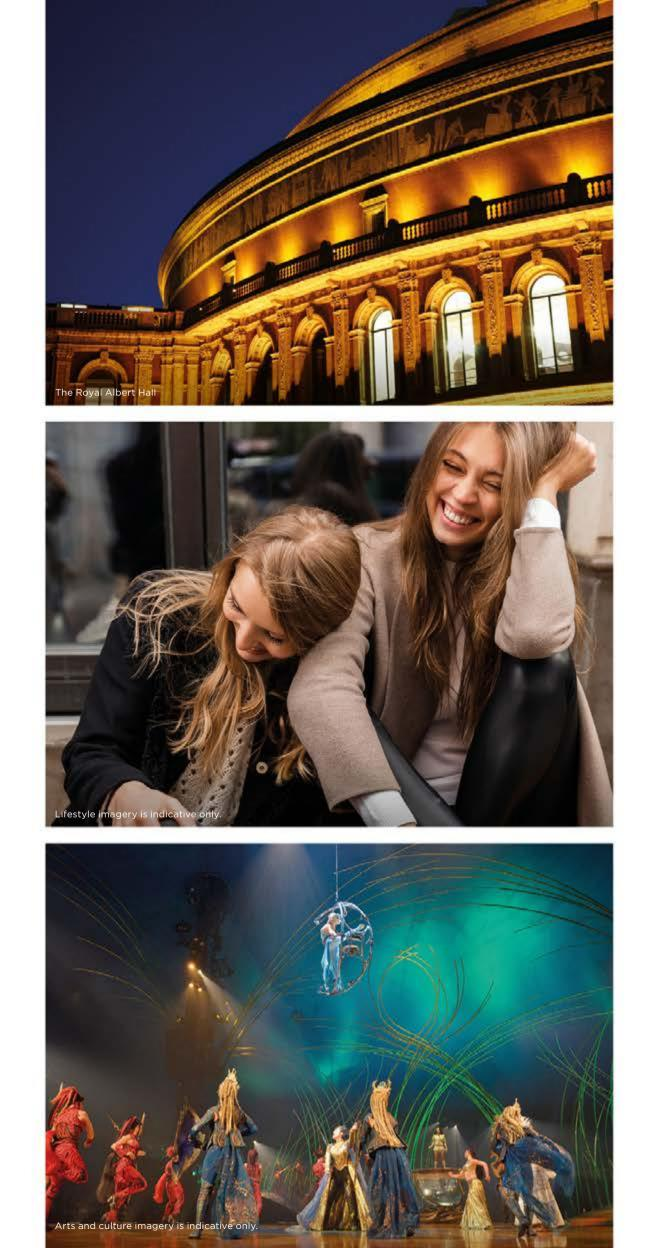


MINUTES BY TRAIN FROM READING TO LONDON PADDINGTON[^]

BY CAR[†]

M4	7 mins
M40	28 mins
WINDSOR	32 mins
M25	35 mins
M3	35 mins
HEATHROW	35 mins
OXFORD	54 mins
LONDON	58 mins

'Shortest travel times as per google.co.uk/maps ^Shortest travel times as per nationalrail.co.uk






With direct trains to London, you can visit the Capital's hotspots quickly and easily. The Royal Albert Hall beside London's Hyde Park has concerts and sports events all year round, while the Southbank hosts major events and art exhibitions.





Directly on the M4, Reading offers easy access to some of the country's most beautiful historical towns, cities and countryside.



Neighbouring towns provide world-famous sporting and Royal events such as boat racing at Henley Royal Regatta, Changing of the Guard at Windsor Castle, and Royal Ascot for a day at the races.


Beyond the magnificent grounds of Bankside Gardens, Reading offers a huge variety of activities for the whole family to enjoy. From beautiful farm parks to adventure play areas, you're spoilt for choice when it comes to the perfect day out.











Riverside paths, cycleways and urban parks are Reading's signature. From the centre, follow the river Kennet to where it meets the Thames-turn right or left for beautiful countryside walks.

Relax in colourful Forbury Gardens, taking in the ruined 11th century Abbey. Swim in the refurbished lido, or head to Prospect Park to join the Nordic walkers, runners and summer picnickers.

From a world-famous music festival to a world-class theatre, multiplex and arthouse cinemas, live gigs, jazz clubs and comedy, Reading is a thrilling centre for entertainment.


Spend the day shopping for top brands in the Oracle shopping centre. Head out for cocktails at one of the lively bars or clubs, or sample international cuisine in the town's surprising variety of restaurants.

B LOCAL.

Whether you enjoy browsing museums, visiting the theatre or eating at your favourite restaurant, you'll always find what you're looking for in Reading.

BUSINESS FOCUSED.

With continuous investment over the past 20 years, Reading has grown in status and reputation. Some of the world's leading corporations now have a major presence here. The future addition of Crossrail has further enhanced the status of this vibrant town.





Reading is considered the principal regional and commercial centre of the Thames Valley and has been identified as one of the leading economic growth points in Europe and forecasted to be a fast growing location 2020-2023^{*}. There is a strong employment market, driving demand for property and lettings with Reading considered to be one of the UK's top places to live and work^{**}.

It is home to many high profile businesses, bringing aspiration, spirit and vibrancy to this thriving town. You'll find PepsiCo and Cisco at the Green Park Business Park, whilst Microsoft and Oracle are headquartered at the Thames Valley Park. Verizon is located at the nearby Reading International Business Park.



ERICSSON 💋

















*Ernst & Young, February 2020 **PwC Good Growth for Cities 2019 index



verizon



B EDUCATED.

Reading and the surrounding area are home to a whole host of brilliant schools, both private and public.

There is a selection of good state primary and secondary schools, including the new primary school at Green Park Village. In the independent sector, Bradfield College, Reading Blue Coat School, The Abbey, Queen Anne's and Shiplake College all enjoy excellent reputations.

Reading University is a world-leading research and educational centre, with over 15,000 students. The university is affiliated to the prestigious Henley Business School, with which it shares a state-of-the-art campus in Malaysia.

LOCAL SCHOOLS

SCHOOL NAME	SCHOOL TYPE	OFSTED RATING	DISTANCE
Green Park Village Academy	Primary	N/A	On-site
Whitley Park Primary & Nursery	Primary	Good	1.6 miles
Reading Girls' School	Secondary	Good	2.1 miles
The Palmer Primary Academy	Primary	Good	2.3 miles
All Saints Junior School	Primary	Outstanding	2.9 miles
Caversham Primary School	Primary	Outstanding	3.9 miles
Kennet Valley Primary School	Primary	Good	6.6 miles







16

HE WATERSIDE COLLECTION



Just a short walk away is Green Park Village, an established and friendly community, and Green Park Business Park^{*}, which is set in more than 195 acres of mature landscaping with its own lake.







At Green Park Business Park there is plenty on offer including a gym with pool, restaurants, retail and nature paths around the Longwater Lake. The Business Park is also host to a number of events including the annual food festival and regular sporting events.

Neighbouring Green Park Village, situated on the other side of the lake from Bankside Gardens, includes a new primary school, Extra Care homes and Market Square with a proposed flexible commercial unit.

'Green Park Business Park is owned and managed with pride by Mapletree.



THE WATERSIDE COLLECTION

Discover a genuine sense of neighbourhood and facilities that simplify life.



The Waterside Collection at Bankside Gardens comprises Nos. 2, 3 and 7. All three buildings are situated close to the tranquil lake and feature stylish 1 and 2 bedroom apartments. Nos. 2 and 3 each include 40 homes and No. 7 includes 69 homes, all of which offer a private terrace or balcony providing breathtaking views over the lake or the landscaped gardens.

_ifestyle imagery is indi

recent

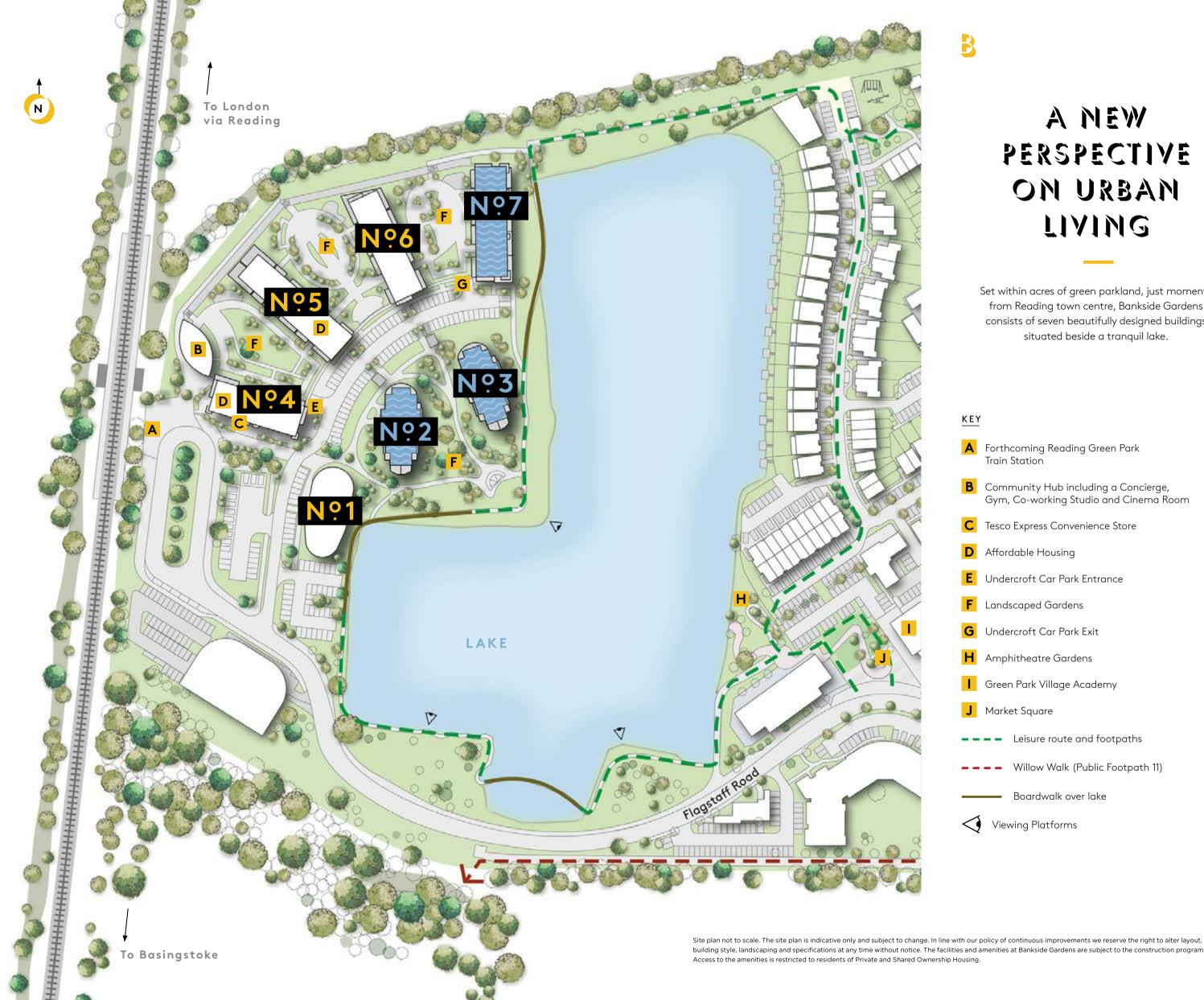
THE WATERSIDE COLLECTION

AT BANKSIDE GARDENS

Make yourself at home where style, connectivity and relaxation go hand in hand.



22



A NEW PERSPECTIVE ON URBAN LIVING

Set within acres of green parkland, just moments from Reading town centre, Bankside Gardens consists of seven beautifully designed buildings situated beside a tranquil lake.

KEY

B


A	Forthcoming Reading Green Park Train Station
B	Community Hub including a Concierge, Gym, Co-working Studio and Cinema Room
С	Tesco Express Convenience Store
D	Affordable Housing
Ε	Undercroft Car Park Entrance
F	Landscaped Gardens
G	Undercroft Car Park Exit
Η	Amphitheatre Gardens
I	Green Park Village Academy
J	Market Square
	- Leisure route and footpaths
	– – Willow Walk (Public Footpath 11)
	Boardwalk over lake



Viewing Platforms

EXCLUSIVE AMENITIES FOR RESIDENTS

Residents at Bankside Gardens benefit from a fantastic range of amenities including a co-working studio, concierge, cinema room, gym and landscaped gardens.



B

CO-WORKING STUDIO

A co-working studio makes working from home not just easy but a positive pleasure.



Corres .

CONCIERGE

service to Bankside Gardens residents.

Computer Generated Image is indicative only.



1000

100

PRIVATE

CINEMA ROOM

*

Invite friends and book the residents-only cinema room to watch the latest blockbuster movie.

10-1

omputer Generated Image is indicative only.



STH.







B

LANDSCAPED GARDENS

Designed by award-winning landscape architects Macfarlane Associates, the extensive landscaped gardens can be appreciated by residents all year round.

14 12 1

STYLISH & CONTEMPORARY KITCHENS

Featuring composite stone worktops complemented by integrated appliances, the kitchen is ready to become the heart of your home.

00



MODERN & SPACIOUS LIVING

The interiors have been designed for your every need. Each home features a private terrace or balcony providing fantastic views over the lake or landscaped gardens, as well as offering valuable outside space to relax and entertain, whilst flooding the living area with natural light.

Lee Radziwill

Compute

ated Ima

11.1

- 100





OUTSIDE SPACE

Set beside a beautiful lake and surrounded by acres of parkland and landscaped gardens, relax in this idyllic waterside location.

A REAL PROPERTY AND A REAL PROPERTY A REAL PROPERTY AND A REAL PRO

A REAL PROPERTY AND A REAL

Computer Generated Image is indicative only





RELAX & INDULGE

The bathrooms, en suites and shower rooms feature beautifully crafted finishes to the walls and floors complemented by mirrored storage units.

















KITCHEN

- Individually designed contemporary kitchen with contrasting textile effect and matt finishes
- Feature floating wall shelves
- Composite stone worktops and upstands
- Stainless steel undermount sink with polished chrome mixer tap
- Bosch built-in single oven
- Bosch 4 zone electric hob
- Integrated frost-free fridge/freezer with active fresh technology
- Integrated dishwasher
- Integrated recirculating extractor hood
- Feature LED task lighting to underside of wall cabinets
- Integrated compartmental recycling bins

BATHROOM/EN SUITE*

- Wall mounted counter top basin
- Deck mounted polished chrome mixer tap
- Wall mounted high level mirrored cabinet with feature floating shelving
- Back-to-wall WC with soft-close seat and cover, polished chrome dual flush plate and concealed cistern
- Contemporary fitted bath with polished chrome wall fixed bath screen and black bath panel
- Polished chrome shower column and thermostatic mixer
- Polished chrome heated towel rail
- Matt black shaver socket

SHOWER ROOM*

- Wall mounted counter top basin
- Deck mounted polished chrome mixer tap
- Wall mounted high level mirrored cabinet
- Back-to-wall WC with soft-close seat and cover, polished chrome dual flush plate and concealed cistern
- Low level stone resin shower tray with polished chrome sliding glass door
- Polished chrome shower column and thermostatic mixer
- Polished chrome heated towel rail
- Matt black shaver socket

INTERNAL FITTINGS

- Stone colour internal doors and black door furniture
- Mirror and matt stone coloured sliding wardrobe doors with interior shelf and hanging rail to bedroom one
- Luxury vinyl timber-effect flooring to hallway, kitchen/living/dining room, bathroom/en suite* and shower room*
- High quality carpets to bedrooms
- Porcelain stone-effect wall tiles to selected walls in bathroom/en suite* and shower room* skirting tiles to remaining walls

Computer Generated Images are indicative only



HEATING

- Honeywell heating thermostat
- Communal district heating and hot water network delivered to apartments via heat interface unit (HIU)
- Mechanical extract ventilation system

ELECTRICAL FITTINGS

- Wiring for Sky Q provided to living room
- TV points provided to living room and bedroom one
- Cat5e UTP network data points
- White finished LED downlights to kitchen/living/ dining room, bathroom/en suite*, shower room* and hallway
- Energy efficient pendant lighting to bedrooms
- Automatic lighting to hall cupboards
- Matt white finish sockets to all rooms, including one socket with USB charging points in both the kitchen and living room
- Matt white finish light switches to all rooms
- Provision for washer/dryer within utility cupboard

EXTERNAL FINISHES

- Private external terrace or balcony to each apartment
- Metal balustrade to balconies and terraces

SECURITY & PEACE OF MIND

- NACD IPGuard System entrance system
- Feature entrance door with multipoint locking system
- Mains powered smoke detectors with battery backup
- Security cameras on primary ground level communal entrance with fob entry control
- 999-year lease
- 10-year NHBC build warranty
- 2-year St Edward warranty

LIFTS

• Passenger lift serves all levels

CAR PARKING

• Parking situated at ground level

MANAGEMENT COMPANY


• A managing agent will be appointed to administer the effective operation and maintenance of the communal facilities, for which a service charge will be levied and apportioned to the benefit offered

*Where applicable. Your attention is drawn to the fact that in rare circumstances it may not be possible to obtain the exact products or materials referred to in the specification. St Edward reserves the right to alter, amend or update the specification, which may include changes in the colour, material or brand specified. In such cases, a similar alternative will be provided. St Edward reserves the right to make these changes as required. A number of choices and options are available to personalise your home. Choices and options are subject to time frames, availability and change. Please ask a Sales Consultant for details.





AT THE WATERSIDE COLLECTION



FLOORPLANS

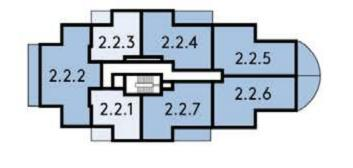
NO. 2 APARTMENT LOCATOR



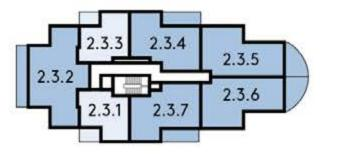


GROUND LEVEL

1ST LEVEL



2ND LEVEL



2.5.3

2.5.6

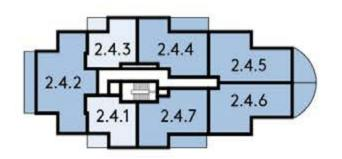
2.5.4

2.5.5

2.5.2

2.5.1

3RD LEVEL



4TH LEVEL

5TH LEVEL

KEY

- 1 BEDROOM APARTMENTS
- 2 BEDROOM APARTMENTS



N

1 BEDROOM APARTMENTS

APARTMENT NO.	LEVEL	TOTAL AREA		VIEW	PAGE NO.	
AFARIMENT NO.		(SQ. M.)	(SQ. FT.)	VIEW	TAOL NO.	
2.0.2	Ground	45.2	487	Lake	53	
2.1.1	1	45.1	485	Garden	52	
2.1.3	1	45.1	485	Lake	52	
2.2.1	2	45.1	485	Garden	52	
2.2.3	2	45.1	485	Lake	52	
2.3.1	3	45.1	485	Garden	52	
2.3.3	3	45.1	485	Lake	52	
2.4.1	4	45.1	485	Garden	52	
2.4.3	4	45.1	485	Lake	52	
2.5.3	5	45.9	494	Lake	54	
2.5.6	5	45.9	494	Garden	54	

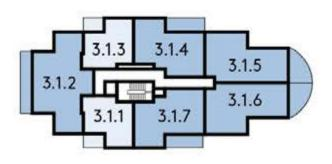
2 BEDROOM APARTMENTS

APARTMENT NO.		TOTAL AREA		VIEW	DIGENIC
APARIMENT NO.	LEVEL	(SQ. M.)	(SQ. FT.)		PAGE NO.
2.0.1	Ground	92.9	1,000	Garden & Partial Lake	61
2.0.3	Ground	68.4	737	Lake	56
2.0.4	Ground	72.3	778	Lake	58
2.0.5	Ground	72.3	778	Lake	58
2.0.6	Ground	57.9	623	Garden	55
2.1.2	1	92.9	1,000	Garden & Partial Lake	62
2.1.4	1	68.4	737	Lake	56
2.1.5	1	70.6	760	Lake	57
2.1.6	1	70.6	760	Lake	57
2.1.7	1	68.4	737	Garden	56
2.2.2	2	92.9	1,000	Garden & Partial Lake	62
2.2.4	2	68.4	737	Lake	56
2.2.5	2	70.6	760	Lake	57
2.2.6	2	70.6	760	Lake	57
2.2.7	2	68.4	737	Garden	56
2.3.2	3	92.9	1,000	Garden & Partial Lake	62
2.3.4	3	68.4	737	Lake	56
2.3.5	3	70.6	760	Lake	57
2.3.6	3	70.6	760	Lake	57
2.3.7	3	68.4	737	Garden	56
2.4.2	4	92.9	1,000	Garden & Partial Lake	62
2.4.4	4	68.4	737	Lake	56
2.4.5	4	70.6	760	Lake	57
2.4.6	4	70.6	760	Lake	57
2.4.7	4	68.4	737	Garden	56
2.5.1	5	81.0	872	Garden	60
2.5.2	5	81.0	872	Lake	60
2.5.4	5	77.8	838	Lake	59
2.5.5	5	77.8	838	Lake	59

B NO. 2 APARTMENT FINDER

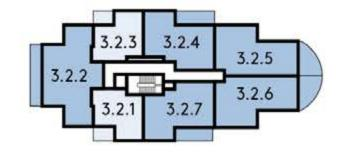
NO. 3 APARTMENT LOCATOR



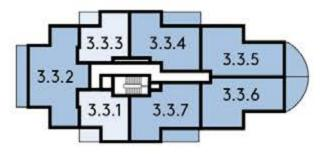


GROUND LEVEL

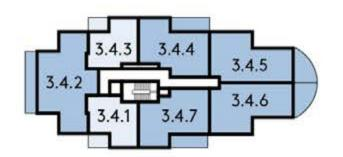
1ST LEVEL



2ND LEVEL



3RD LEVEL



4TH LEVEL

5TH LEVEL



N

KEY

- 1 BEDROOM APARTMENTS
- 2 BEDROOM APARTMENTS

1 BEDROOM APARTMENTS

APARTMENT NO.		TOTAL AREA		VIEW	PAGE NO.	
APARIMENT NO.	LEVEL	(SQ. M.)	(SQ. FT.)	VIEW	FAGE NO.	
3.0.2	Ground	45.2	487	Lake	53	
3.1.1	1	45.1	485	Garden	52	
3.1.3	1	45.1	485	Lake	52	
3.2.1	2	45.1	485	Garden	52	
3.2.3	2	45.1	485	Lake	52	
3.3.1	3	45.1	485	Garden	52	
3.3.3	3	45.1	485	Lake	52	
3.4.1	4	45.1	485	Garden	52	
3.4.3	4	45.1	485	Lake	52	
3.5.3	5	45.9	494	Lake	54	
3.5.6	5	45.9	494	Garden	54	

2 BEDROOM APARTMENTS

APARTMENT NO.			LAREA	VIEW	DISCUS	
APARIMENT NO.	LEVEL	(SQ. M.)	(SQ. FT.)		PAGE NO.	
3.0.1	Ground	92.9	1,000	Garden & Partial Lake	61	
3.0.3	Ground	68.4	737	Lake	56	
3.0.4	Ground	72.3	778	Lake	58	
3.0.5	Ground	72.3	778	Lake	58	
3.0.6	Ground	57.9	623	Garden	55	
3.1.2	1	92.9	1,000	Garden & Partial Lake	62	
3.1.4	1	68.4	737	Lake	56	
3.1.5	1	70.6	760	Lake	57	
3.1.6	1	70.6	760	Lake	57	
3.1.7	1	68.4	737	Garden	56	
3.2.2	2	92.9	1,000	Garden & Partial Lake	62	
3.2.4	2	68.4	737	Lake	56	
3.2.5	2	70.6	760	Lake	57	
3.2.6	2	70.6	760	Lake	57	
3.2.7	2	68.4	737	Garden	56	
3.3.2	3	92.9	1,000	Garden & Partial Lake	62	
3.3.4	3	68.4	737	Lake	56	
3.3.5	3	70.6	760	Lake	57	
3.3.6	3	70.6	760	Lake	57	
3.3.7	3	68.4	737	Garden	56	
3.4.2	4	92.9	1,000	Garden & Partial Lake	62	
3.4.4	4	68.4	737	Lake	56	
3.4.5	4	70.6	760	Lake	57	
3.4.6	4	70.6	760	Lake	57	
3.4.7	4	68.4	737	Garden	56	
3.5.1	5	81.0	872	Garden	60	
3.5.2	5	81.0	872	Lake	60	
3.5.4	5	77.8	838	Lake	59	
3.5.5	5	77.8	838	Lake	59	

B NO. 3 APARTMENT FINDER

2.1.1*, 2.1.3, 2.2.1*, 2.2.3, 2.3.1*, 2.3.3, 2.4.1*, 2.4.3, 3.1.1*, 3.1.3, 3.2.1*, 3.2.3, 3.3.1*, 3.3.3, 3.4.1* & 3.4.3

TOTAL AREA: 45.1 SQ. M. 485 SQ. FT.

1 BEDROOM APARTMENTS

2.0.2 & 3.0.2

TOTAL AREA: 45.2 SQ. M. 487 SQ. FT.





*Apartments are handed

DIMENSIONS

Kitchen	2.62 m x 2.42 m	8' 7'' x 7' 11''	
Living/Dining	4.02 m x 3.86 m	13' 2'' x 12' 8''	
Bedroom	3.45 m x 3.05 m	11' 4'' x 10' 0''	
Bedroom	3.45 m x 3.05 m	11' 4'' x 10' 0''	

KEY

C Cupboard

U Utility cupboard

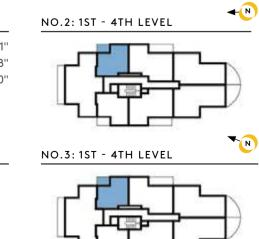
washer/drver

W Built-in wardrobe

◄► Measurement points

Provision for

These layouts are not to scale, provide approximate measurements and are indicative only. Dimensions, which are taken from the indicated points of measurements, are for guidance only and are not intended to be used for carpet sizes, appliance space or items of furniture. Apartment areas are provided as gross internal areas under the RICS measuring practice. Due to the unique design of these homes, measurements and areas may vary within a tolerance of 5%. Kitchen layouts are indicative only and are indicative only and are subject to change.

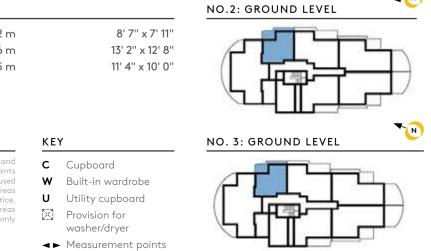


DIMENSIONS	
Kitchen	2.62 m x 2.42
Living/Dining	4.02 m x 3.86 i
Bedroom	3.45 m x 3.05 i

These layouts are not to scale, provide approximate measurements and are indicative only. Dimensions, which are taken from the indicated points of measurements, are for guidance only and are not intended to be used for carpet sizes, appliance space or items of furniture. Apartment areas are provided as gross internal areas under the RICS measuring practice. Due to the unique design of these homes, measurements and areas may vary within a tolerance of 5%. Kitchen layouts are indicative only and are subject to change.







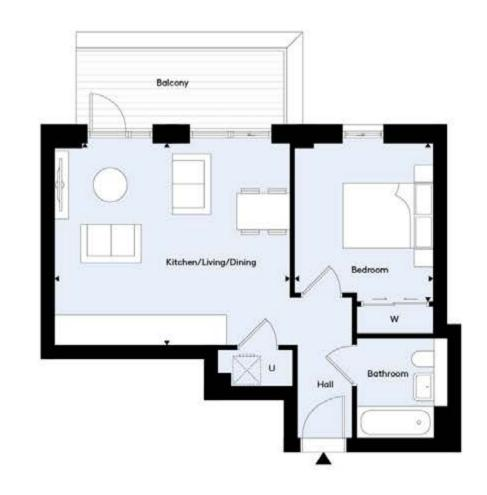
2.5.3, 2.5.6*, 3.5.3 & 3.5.6*

TOTAL AREA: 45.9 SQ. M. 494 SQ. FT.

2 BEDROOM APARTMENTS

2.0.6 & 3.0.6

TOTAL AREA: 57.9 SQ. M. 623 SQ. FT.





*Apartments are handed

Kitchen/Living/Dining	5.19 m x 4.45 m	17' 0'' x 14' 7''
Bedroom	3.49 m x 3.05 m	11' 5" x 10' 0"

KEY

C Cupboard

U Utility cupboard

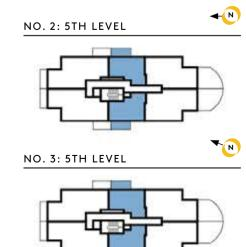
washer/dryer

W Built-in wardrobe

◄► Measurement points

Provision for

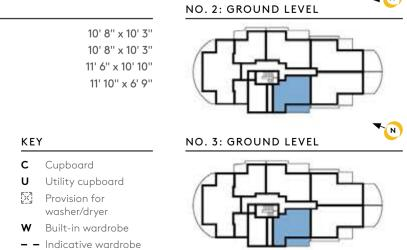
These layouts are not to scale, provide approximate measurements and are indicative only. Dimensions, which are taken from the indicated points of measurements, are for guidance only and are not intended to be used for carpet sizes, appliance space or items of furniture. Apartment areas are provided as gross internal areas under the RICS measuring practice. Due to the unique design of these homes, measurements and areas may vary within a tolerance of 5%. Kitchen layouts are indicative only and are subject to change.



3.24 m x 3.13 m
3.25 m x 3.13 m
3.55 m x 3.30 m
3.62 m x 2.07 m

These layouts are not to scale, provide approximate measurements and are indicative only. Dimensions, which are taken from the indicated points of measurements, are for guidance only and are not intended to be used for carpet sizes, appliance space or items of furniture. Apartment areas are provided as gross internal areas under the RICS measuring practice. Due to the unique design of these homes, measurements and areas may vary within a tolerance of 5%. Kitchen layouts are indicative only and are subject to change.

-N



position

2.0.3, 2.1.4, 2.1.7*, 2.2.4, 2.2.7*, 2.3.4, 2.3.7*, 2.4.4, 2.4.7*, 3.0.3, 3.1.4, 3.1.7*, 3.2.4, 3.2.7*, 3.3.4, 3.3.7*, 3.4.4 & 3.4.7*

TOTAL AREA: 68.4 SQ. M. 737 SQ. FT.

Terrace for Apartments 2.0.3 & 3.0.3



*Apartments are handed

DIMENSIONS	
Kitchen	2.88 m x 2.01 m
Living/Dining	4.46 m x 4.42 m
Bedroom 1	4.19 m x 2.75 m
Bedroom 2	2.95 m x 2.82 m

	9' 5'' x 6' 2	7"
1	4' 8'' x 14'	6"
	13' 9" x 9' (0''
	9' 8" x 9'	3''

These layouts are not to scale, provide approximate measurements and are indicative only. Dimensions, which are taken from the indicated points of measurements, are for guidance only and are not intended to be used for carpet sizes, appliance space or items of furniture. Apartment areas are provided as gross internal areas under the RICS measuring practice. Due to the unique design of these homes, measurements and areas may vary within a tolerance of 5%. Kitchen layouts are indicative only and are subject to change.

KEY C Cupboard

- U Utility cupboardProvision for
- washer/dryer W Built-in wardrobe
- Indicative wardrobe position
- ► Measurement points

2 BEDROOM APARTMENTS

2.1.5, 2.1.6*, 2.2.5, 2.2.6*, 2.3.5, 2.3.6*, 2.4.5, 2.4.6*, 3.1.5, 3.1.6*, 3.2.5, 3.2.6*, 3.3.5, 3.3.6*, 3.4.5 & 3.4.6*

TOTAL AREA: 70.6 SQ. M. 760 SQ. FT.



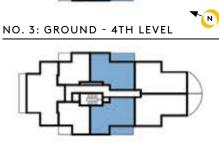
◄► Measurement points

*Apartments are handed

DIMENSIONS

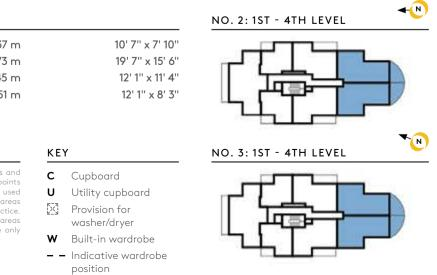
Kitchen	3.22 m x 2.37
Living/Dining	5.98 m x 4.73
Bedroom 1	3.69 m x 3.45
Bedroom 2	3.69 m x 2.51

These layouts are not to scale, provide approximate measurements and are indicative only. Dimensions, which are taken from the indicated points of measurements, are for guidance only and are not intended to be used for carpet sizes, appliance space or items of furniture. Apartment areas are provided as gross internal areas under the RICS measuring practice. Due to the unique design of these homes, measurements and areas may vary within a tolerance of 5%. Kitchen layouts are indicative only and are subject to change.



NO. 2: GROUND - 4TH LEVEL





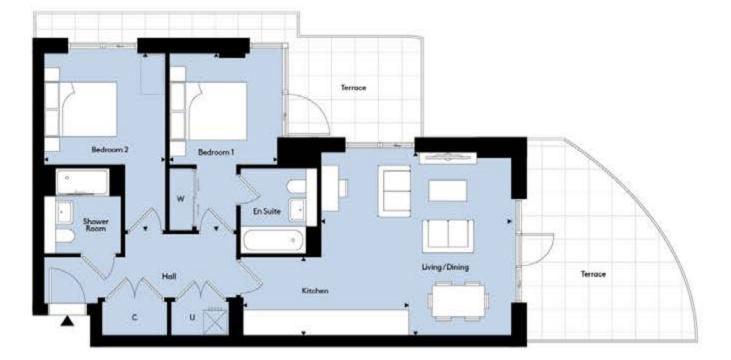
2.0.4, 2.0.5*, 3.0.4 & 3.0.5*

TOTAL AREA: 72.3 SQ. M. 778 SQ. FT.

2 BEDROOM APARTMENTS

2.5.4, 2.5.5*, 3.5.4 & 3.5.5*

TOTAL AREA: 77.8 SQ. M. 838 SQ. FT.





*Apartments are handed

DI	М	٤Ì	٧S	10	NS

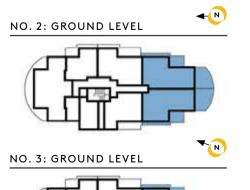
Kitchen	4.30 m x 2.02 m	
Living/Dining	4.93 m x 4.73 m	
Bedroom 1	4.59 m x 3.15 m	
Bedroom 2	4.59 m x 2.81 m	

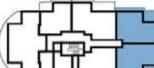
These layouts are not to scale, provide approximate measurements and are indicative only. Dimensions, which are taken from the indicated points of measurements, are for guidance only and are not intended to be used for carpet sizes, appliance space or items of furniture. Apartment areas are provided as gross internal areas under the RICS measuring practice. Due to the unique design of these homes, measurements and areas may vary within a tolerance of 5%. Kitchen layouts are indicative only and are subject to change.

14' 1" x 6' 8" 16' 2" x 15' 6" 15' 1" x 10' 4" 15' 1" x 9' 3"

KEY

- **C** Cupboard
- **U** Utility cupboard 🔀 Provision for
- washer/dryer **W** Built-in wardrobe
- - Indicative wardrobe position
- ◄► Measurement points





*Apartments are handed

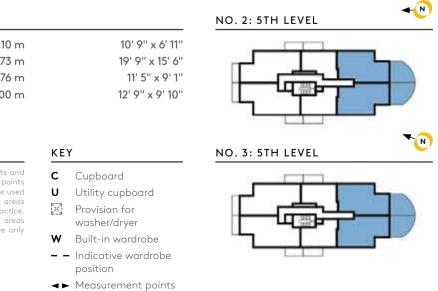
DIMENSIONS

Kitchen	3.27 m x 2.10
Living/Dining	6.02 m x 4.73
Bedroom 1	3.47 m x 2.70
Bedroom 2	3.88 m x 3.00

These layouts are not to scale, provide approximate measurements and are indicative only. Dimensions, which are taken from the indicated points of measurements, are for guidance only and are not intended to be used for carpet sizes, appliance space or items of furniture. Apartment areas are provided as gross internal areas under the RICS measuring practice. Due to the unique design of these homes, measurements and areas may vary within a tolerance of 5%. Kitchen layouts are indicative only and are subject to change.







2.5.1, 2.5.2*, 3.5.1 & 3.5.2*

TOTAL AREA: 81.0 SQ. M. 872 SQ. FT.

2 BEDROOM APARTMENTS

2.0.1 & 3.0.1

TOTAL AREA: 92.9 SQ. M. 1,000 SQ. FT.



60

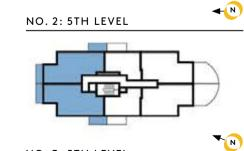




*Apartments are handed

DIMENSIONS		
Kitchen/Dining	4.57 m x 3.36 m	15' 0'' x 11' 0''
Living	4.28 m x 4.06 m	14' 1" x 13' 4"
Bedroom 1	3.25 m x 2.95 m	10' 8'' x 9' 8''
Bedroom 2	2.65 m x 5.48 m	8' 8'' x 18' 0''

These layouts are not to scale, provide approximate measurements and are indicative only. Dimensions, which are taken from the indicated points of measurements, are for guidance only and are not intended to be used for carpet sizes, appliance space or items of furniture. Apartment areas are provided as gross internal areas under the RICS measuring practice. Due to the unique design of these homes, measurements and areas may vary within a tolerance of 5%. Kitchen layouts are indicative only and are subject to change.



NO. 3: 5TH LEVEL



U Utility cupboard

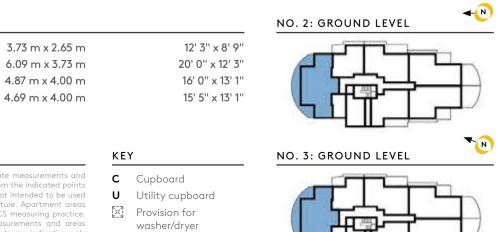
KEY

- 🔀 Provision for washer/dryer
- **W** Built-in wardrobe - - Indicative wardrobe
- position ◄► Measurement points

DIMENSIONS	
Kitchen	3.73
Living/Dining	6.09
Bedroom 1	4.87

Bedroom 2

These layouts are not to scale, provide approximate measurements and are indicative only. Dimensions, which are taken from the indicated points of measurements, are for guidance only and are not intended to be used for carpet sizes, appliance space or items of furniture. Apartment areas are provided as gross internal areas under the RICS measuring practice. Due to the unique design of these homes, measurements and areas may vary within a tolerance of 5%. Kitchen layouts are indicative only and are subject to change.



- **W** Built-in wardrobe - - Indicative wardrobe position
- ▲ Measurement points

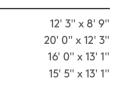
2.1.2, 2.2.2, 2.3.2, 2.4.2, 3.1.2, 3.2.2, 3.3.2 & 3.4.2

TOTAL AREA: 92.9 SQ. M. 1,000 SQ. FT.



DIMENSIONS

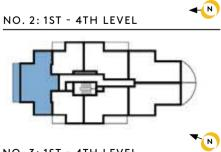
Kitchen 3.73 m x 2.65 m Living/Dining 6.09 m x 3.73 m Bedroom 1 4.87 m x 4.00 m Bedroom 2 4.69 m x 4.00 m



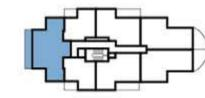
KEY

C Cupboard **U** Utility cupboard 🔀 Provision for washer/dryer **W** Built-in wardrobe – Indicative wardrobe position

◄► Measurement points



NO. 3: 1ST - 4TH LEVEL

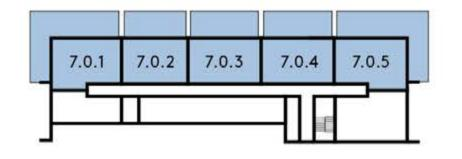




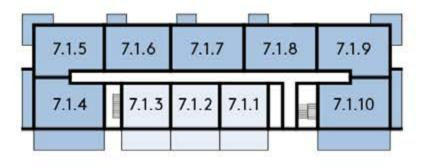




FLOORPLANS



GROUND LEVEL



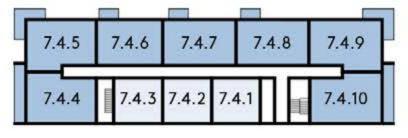
1ST LEVEL

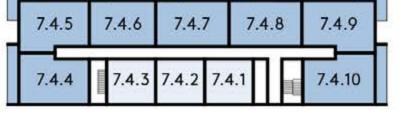
4TH LEVEL

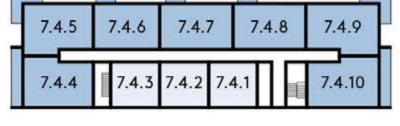
7TH LEVEL

7.3.5	7.3.6	7.3.7	7.3.8	7.3.9
7.3.4	7.3.3	7.3.2 7.	3.1	7.3.10

3RD LEVEL

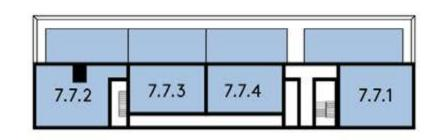




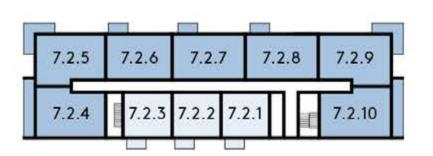




6TH LEVEL



KEY



2ND LEVEL



5TH LEVEL

1 BEDROOM APARTMENTS 2 BEDROOM APARTMENTS ← N

NO. 7 APARTMENT FINDER

1 BEDROOM APARTMENTS

APARTMENT NO.	LEVEL	TOTAL AREA		VIEW	DACENO
APARIMENT NO.	LEVEL	(SQ. M.)	(SQ. FT.)	VIEW	PAGE NO.
7.1.1	1	43.2	465	Garden	70
7.1.2	1	43.2	465	Garden	70
7.1.3	1	43.2	465	Garden	70
7.2.1	2	43.2	465	Garden	71
7.2.2	2	43.2	465	Garden	71
7.2.3	2	43.2	465	Garden	71
7.3.1	3	43.2	465	Garden	71
7.3.2	3	43.2	465	Garden	71
7.3.3	3	43.2	465	Garden	71
7.4.1	4	43.2	465	Garden	71
7.4.2	4	43.2	465	Garden	71
7.4.3	4	43.2	465	Garden	71
7.5.1	5	43.2	465	Garden	71
7.5.2	5	43.2	465	Garden	71
7.5.3	5	43.2	465	Garden	71
7.6.1	6	43.2	465	Garden	71
7.6.2	6	43.2	465	Garden	71
7.6.3	6	43.2	465	Garden	71

2 BEDROOM APARTMENTS (CONTINUED)

		TOTAL AREA		\/IF\4/	PACENIO
APARTMENT NO.	LEVEL	(SQ. M.)	(SQ. FT.)	VIEW	PAGE NO
7.2.6	2	60.6	652	Lake	73
7.2.7	2	66.5	716	Lake	80
7.2.8	2	66.0	710	Lake	74
7.2.9	2	69.9	753	Lake	77
7.2.10	2	70.3	757	Lake	83
7.3.4	3	66.8	719	Garden	81
7.3.5	3	66.4	715	Lake	76
7.3.6	3	60.6	652	Lake	73
7.3.7	3	66.5	716	Lake	80
7.3.8	3	66.0	710	Lake	74
7.3.9	3	69.9	753	Lake	77
7.3.10	3	70.3	757	Lake	83
7.4.4	4	66.8	719	Garden	81
7.4.5	4	66.4	715	Lake	76
7.4.6	4	60.6	652	Lake	73
7.4.7	4	66.5	716	Lake	80
7.4.8	4	66.0	710	Lake	74
7.4.9	4	69.9	753	Lake	77
7.4.10	4	70.3	757	Lake	83
7.5.4	5	66.8	719	Garden	81
7.5.5	5	66.4	715	Lake	76
7.5.6	5	60.6	652	Lake	73
7.5.7	5	66.5	716	Lake	80
7.5.8	5	66.0	710	Lake	74
7.5.9	5	69.9	753	Lake	77
7.5.10	5	70.3	757	Lake	83
7.6.4	6	66.8	719	Garden	81
7.6.5	6	66.4	715	Lake	76
7.6.6	6	60.6	652	Lake	73
7.6.7	6	66.5	716	Lake	80
7.6.8	6	66.0	710	Lake	74
7.6.9	6	69.9	753	Lake	77
7.6.10	6	70.3	757	Lake	83
7.7.1	7	85.8	924	Lake	85
7.7.2	7	83.6	900	Lake	84
7.7.3	7	66.4	715	Lake	78
7.7.4	7	66.4	715	Lake	79

2 BEDROOM APARTMENTS

APARTMENT NO.		TOTAL AREA			DAGENIO	
APARIMENT NO.	LEVEL	(SQ. M.)	(SQ. FT.)	VIEW	PAGE NO.	
7.0.1	Ground	66.4	715	Lake	75	
7.0.2	Ground	60.6	652	Lake	72	
7.0.3	Ground	66.5	716	Lake	80	
7.0.4	Ground	66.0	710	Lake	74	
7.0.5	Ground	69.9	753	Lake	82	
7.1.4	1	66.8	719	Garden	81	
7.1.5	1	66.4	715	Lake	76	
7.1.6	1	60.6	652	Lake	73	
7.1.7	1	66.5	716	Lake	80	
7.1.8	1	66.0	710	Lake	74	
7.1.9	1	69.9	753	Lake	77	
7.1.10	1	70.3	757	Lake	83	
7.2.4	2	66.8	719	Garden	81	
7.2.5	2	66.4	715	Lake	76	

7.1.1, 7.1.2 & 7.1.3

TOTAL AREA: 43.2 SQ. M. 465 SQ. FT.

1 BEDROOM APARTMENTS

Kitchen

7.2.1, 7.2.2, 7.2.3, 7.3.1, 7.3.2, 7.3.3, 7.4.1, 7.4.2, 7.4.3, 7.5.1, 7.5.2, 7.5.3, 7.6.1, 7.6.2 & 7.6.3

TOTAL AREA: 43.2 SQ. M. 465 SQ. FT.

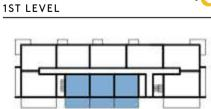


DIMENSIONS

Kitchen Living/Dining Bedroom

2.65 m x 1.85 m 4.36 m x 3.55 m 3.30 m x 3.21 m

8' 8'' x 6' 1'' 14' 4" x 11' 8" 10' 10" x 10' 6"





	-	

DIMENSIONS

Kitchen	2.65 m x 1.85 m
Living/Dining	4.36 m x 3.55 m
Bedroom	3.30 m x 3.21 m

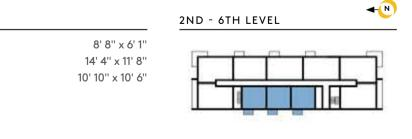
These layouts are not to scale, provide approximate measurements and are indicative only. Dimensions, which are taken from the indicated points of measurements, are for guidance only and are not intended to be used for carpet sizes, appliance space or items of furniture. Apartment areas are provided as gross internal areas under the RICS measuring practice. Due to the unique design of these homes, measurements and areas may vary within a tolerance of 5%. Kitchen layouts are indicative only and are ubject to chapae. and are subject to change.

These layouts are not to scale, provide approximate measurements and are indicative only. Dimensions, which are taken from the indicated points of measurements, are for guidance only and are not intended to be used for carpet sizes, appliance space or items of furniture. Apartment areas are provided as gross internal areas under the RICS measuring practice. Due to the unique design of these homes, measurements and areas may vary within a tolerance of 5%. Kitchen layouts are indicative only and are subject to change.

KEY

- **C** Cupboard **U** Utility cupboard
- 🔀 Provision for
- washer/drver **W** Built-in wardrobe
- ◄► Measurement points





KEY

- **U** Utility cupboard 🔀 🛛 Provision for
- washer/dryer

- W Built-in wardrobe
- ◄► Measurement points

2 BEDROOM APARTMENT

7.0.2

TOTAL AREA: 60.6 SQ. M. 652 SQ. FT.

2 BEDROOM APARTMENTS

7.1.6, 7.2.6, 7.3.6, 7.4.6, 7.5.6 & 7.6.6

TOTAL AREA: 60.6 SQ. M. 652 SQ. FT.





DIMENSIONS

2.63 m x 2.10 m
4.11 m x 3.50 m
4.23 m x 2.80 m
3.20 m x 2.96 m

8' 8" x 6' 11" 13' 6" x 11' 6" 13' 10" x 9' 2" 10' 6" x 9' 9"

KEY

C Cupboard

U Utility cupboard

washer/dryer

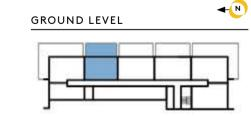
W Built-in wardrobe

– Indicative wardrobe

◄► Measurement points

🔀 Provision for

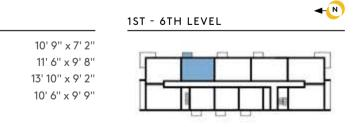
position



DIMENSIONS Kitchen/Dining 3.25 m x 2.20 m 3.50 m x 2.95 m Living Bedroom 1 4.25 m x 2.80 m 3.20 m x 2.95 m Bedroom 2

These layouts are not to scale, provide approximate measurements and are indicative only. Dimensions, which are taken from the indicated points of measurements, are for guidance only and are not intended to be used for carpet sizes, appliance space or items of furniture. Apartment areas are provided as gross internal areas under the RICS measuring practice. Due to the unique design of these homes, measurements and areas may vary within a tolerance of 5%. Kitchen layouts are indicative only and are subject to change.

These layouts are not to scale, provide approximate measurements and are indicative only. Dimensions, which are taken from the indicated points of measurements, are for guidance only and are not intended to be used for carpet sizes, appliance space or items of furniture. Apartment areas are provided as gross internal areas under the RICS measuring practice. Due to the unique design of these homes, measurements and areas may vary within a tolerance of 5%. Kitchen layouts are indicative only and are subject to change.



KEY

- **U** Utility cupboard
- 🔀 🛛 Provision for washer/dryer
- **W** Built-in wardrobe
- Indicative wardrobe
- position
- ▲ Measurement points

7.0.4, 7.1.8, 7.2.8, 7.3.8, 7.4.8, 7.5.8 & 7.6.8

TOTAL AREA: 66.0 SQ. M. 710 SQ. FT.

Terrace for Apartment 7.0.4



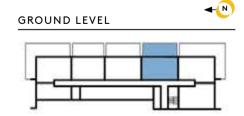
DIMENSIONS

2.63 m Kitchen 4.18 m x Living/Dining 4.23 m x Bedroom 1 3.40 m > Bedroom 2

These layouts are not to scale, provide approximate measurements and are indicative only. Dimensions, which are taken from the indicated points of measurements, are for guidance only and are not intended to be used for carpet sizes, appliance space or items of furniture. Apartment areas are provided as gross internal areas under the RICS measuring practice. Due to the unique design of these homes, measurements and areas may vary within a tolerance of 5%. Kitchen layouts are indicative only and are subject to change.

x 2.16 m	
x 4.05 m	
x 2.80 m	
x 2.96 m	

7' 5" x 7' 1" 13' 8" x 13' 5" 13' 10" x 9' 2" 11' 2" x 9' 9"



1ST - 6TH LEVEL

C Cupboard

KEY

- **U** Utility cupboard 🔀 Provision for
- washer/dryer **W** Built-in wardrobe
- Indicative wardrobe position
- ◄► Measurement points

2 BEDROOM APARTMENT

7.0.1

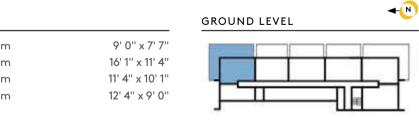
TOTAL AREA: 66.4 SQ. M. 715 SQ. FT.



Kitchen	2.76 m x 2.30 m
Living/Dining	4.90 m x 3.47 m
Bedroom 1	3.45 m x 3.08 m
Bedroom 2	3.75 m x 2.75 m

These layouts are not to scale, provide approximate measurements and are indicative only. Dimensions, which are taken from the indicated points of measurements, are for guidance only and are not intended to be used for carpet sizes, appliance space or items of furniture. Apartment areas are provided as gross internal areas under the RICS measuring practice. Due to the unique design of these homes, measurements and areas may vary within a tolerance of 5%. Kitchen layouts are indicative only and are subject to change.

74



KEY

- **C** Cupboard **U** Utility cupboard
- 🔀 🛛 Provision for
- washer/dryer
- **W** Built-in wardrobe
- Indicative wardrobe
- position
- ▲ Measurement points

7.1.5, 7.2.5, 7.3.5, 7.4.5, 7.5.5 & 7.6.5

TOTAL AREA: 66.4 SQ. M. 715 SQ. FT.

2 BEDROOM APARTMENTS

7.1.9, 7.2.9, 7.3.9, 7.4.9, 7.5.9 & 7.6.9

TOTAL AREA: 69.9 SQ. M. 753 SQ. FT.



washer/dryer

W Built-in wardrobe

 – Indicative wardrobe position

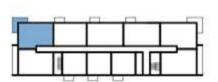
◄► Measurement points



Kitchen	2.76 m x 2.30 m	9' 0'' x 7' 7''
Living/Dining	4.90 m x 3.47 m	16' 1'' x 11' 4''
Bedroom 1	3.87 m x 3.45 m	12' 8'' x 11' 4''
Bedroom 2	3.75 m x 2.75 m	12' 4'' x 9' 0''



1ST -	6TH	LEVEL	



-	-	173	
			•

|--|

Kitchen	3.21 m x 2.30 m
Living/Dining	4.90 m x 3.96 m
Bedroom 1	3.86 m x 3.45 m
Bedroom 2	3.76 m x 2.75 m

These layouts are not to scale, provide approximate measurements and are indicative only. Dimensions, which are taken from the indicated points of measurements, are for guidance only and are not intended to be used for carpet sizes, appliance space or items of furniture. Apartment areas are provided as gross internal areas under the RICS measuring practice. Due to the unique design of these homes, measurements and areas may vary within a tolerance of 5%. Kitchen layouts are indicative only and are subject to change.

These layouts are not to scale, provide approximate measurements and are indicative only. Dimensions, which are taken from the indicated points of measurements, are for guidance only and are not intended to be used for carpet sizes, appliance space or items of furniture. Apartment areas are provided as gross internal areas under the RICS measuring practice. Due to the unique design of these homes, measurements and areas may vary within a tolerance of 5%. Kitchen layouts are indicative only and are subject to change.

	1ST - 6TH LEVEL
10' 6'' x 7' 7''	
16' 1'' x 13' 0''	
12' 8'' x 11' 4''	
12' 4'' x 9' 0''	
	16' 1" x 13' 0" 12' 8" x 11' 4"

KEY

U Utility cupboard 🔀 🛛 Provision for


- washer/dryer
- **W** Built-in wardrobe
- Indicative wardrobe
- position
- ▲ Measurement points

2 BEDROOM APARTMENTS

7.7.3


TOTAL AREA: 66.4 SQ. M. 715 SQ. FT.

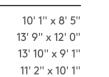
BANKSIDE GARDENS



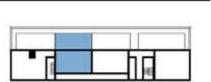
DIMENSIONS

Kitchen/Dining	3.08 m x 2.56 m
Living	4.20 m x 3.65 m
Bedroom 1	4.23 m x 2.78 m
Bedroom 2	3.40 m x 3.08 m









7TH LEVEL

These layouts are not to scale, provide approximate measurements and are indicative only. Dimensions, which are taken from the indicated points of measurements, are for guidance only and are not intended to be used for carpet sizes, appliance space or items of furniture. Apartment areas are provided as gross internal areas under the RICS measuring practice. Due to the unique design of these homes, measurements and areas may vary within a tolerance of 5%. Kitchen layouts are indicative only and are subject to change.

KEY

- **C** Cupboard **U** Utility cupboard
- 🔀 Provision for
- washer/dryer **W** Built-in wardrobe
- - Indicative wardrobe position
- ◄► Measurement points

2 BEDROOM APARTMENTS

7.7.4

TOTAL AREA: 66.4 SQ. M. 715 SQ. FT.



DIMENSIONS			7TH LEVEL
Kitchen/Dining	3.08 m x 2.56 m	10' 1'' x 8' 5''	
Living	4.18 m x 3.76 m	13' 8'' x 12' 4''	1
Bedroom 1	4.23 m x 2.80 m	13' 10" x 9' 2"	
Bedroom 2	3.40 m x 2.96 m	11' 2'' x 9' 9''	

These layouts are not to scale, provide approximate measurements and are indicative only. Dimensions, which are taken from the indicated points of measurements, are for guidance only and are not intended to be used for carpet sizes, appliance space or items of furniture. Apartment areas are provided as gross internal areas under the RICS measuring practice. Due to the unique design of these homes, measurements and areas may vary within a tolerance of 5%. Kitchen layouts are indicative only and are subject to change.



-N

KEY

- **C** Cupboard **U** Utility cupboard Provision for
- washer/dryer
- **W** Built-in wardrobe
- - Indicative wardrobe position
- ▲ Measurement points

7.0.3, 7.1.7, 7.2.7, 7.3.7, 7.4.7, 7.5.7 & 7.6.7

TOTAL AREA: 66.5 SQ. M. 716 SQ. FT.

Terrace for Apartment 7.0.3



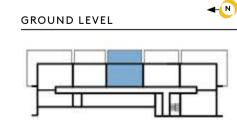
DIMENSIONS

Kitchen Living/Dining Bedroom 1 Bedroom 2

2.63 m x 2.10 m 4.24 m x 4.23 m 4.23 m x 2.80 m 3.34 m x 2.96 m







1ST - 6TH LEVEL

C Cupboard

KEY

- **U** Utility cupboard 🔀 Provision for
- washer/dryer W Built-in wardrobe
- Indicative wardrobe position
- ◄► Measurement points



7.1.4, 7.2.4, 7.3.4, 7.4.4, 7.5.4 & 7.6.4

TOTAL AREA: 66.8 SQ. M. 719 SQ. FT.





DIMENSIONS	

DIMENSIONS			1ST LEVEL
Kitchen	2.75 m x 2.30 m	9' 0'' x 7' 7''	
Living/Dining	4.90 m x 3.47 m	16' 1" x 11' 4"	
Bedroom 1	3.87 m x 3.45 m	12' 8'' x 11' 4''	
Bedroom 2	3.87 m x 2.75 m	12' 8'' x 9' 0''	III III

These layouts are not to scale, provide approximate measurements and are indicative only. Dimensions, which are taken from the indicated points of measurements, are for guidance only and are not intended to be used for carpet sizes, appliance space or items of furniture. Apartment areas are provided as gross internal areas under the RICS measuring practice. Due to the unique design of these homes, measurements and areas may vary within a tolerance of 5%. Kitchen layouts are indicative only and are indicative only and are subject to change.

These layouts are not to scale, provide approximate measurements and are indicative only. Dimensions, which are taken from the indicated points of measurements, are for guidance only and are not intended to be used for carpet sizes, appliance space or items of furniture. Apartment areas are provided as gross internal areas under the RICS measuring practice. Due to the unique design of these homes, measurements and areas may vary within a tolerance of 5%. Kitchen layouts are indicative only and are subject to change.

^Single door to cupboard in Apartment 7.0.3

Terrace for Apartment 7.1.4

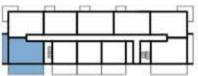
KEY

- **C** Cupboard **U** Utility cupboard
- 🔀 🛛 Provision for
- washer/dryer
- W Built-in wardrobe
- Indicative wardrobe
- position ◄► Measurement points

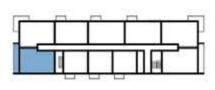


81

∢ℕ



2ND - 6TH LEVEL



2 BEDROOM APARTMENT

7.0.5

TOTAL AREA: 69.9 SQ. M. 753 SQ. FT.

2 BEDROOM APARTMENTS


7.1.10, 7.2.10, 7.3.10, 7.4.10, 7.5.10 & 7.6.10

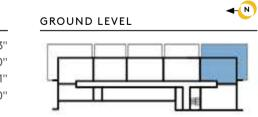
TOTAL AREA: 70.3 SQ. M. 757 SQ. FT.



DIMENSIONS

Kitchen Living/Dining	3.21 m x 2.22 m 4.98 m x 3.96 m
Bedroom 1	3.45 m x 3.08 m
Bedroom 2	3.76 m x 2.75 m





These layouts are not to scale, provide approximate measurements and are indicative only. Dimensions, which are taken from the indicated points of measurements, are for guidance only and are not intended to be used for carpet sizes, appliance space or items of furniture. Apartment areas are provided as gross internal areas under the RICS measuring practice. Due to the unique design of these homes, measurements and areas may vary within a tolerance of 5%. Kitchen layouts are indicative only and are subject to change.

KEY **C** Cupboard

- **U** Utility cupboard
- 🔀 Provision for
- washer/dryer **W** Built-in wardrobe
- Indicative wardrobe position
- $\blacktriangleleft \blacktriangleright \text{ Measurement points}$



Terrace for Apartment 7.1.10

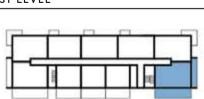
DIM	ENSI	IONS

DIMENSIONS			1ST LEVEL
Kitchen	3.21 m x 2.22 m	10' 6'' x 7' 3''	·
Living/Dining	4.98 m x 3.96 m	16' 4'' x 13' 0''	
Bedroom 1	3.87 m x 3.45 m	12' 8'' x 11' 4''	┥_┍┻┻┻┻
Bedroom 2	3.87 m x 2.75 m	12' 8'' x 9' 0''	

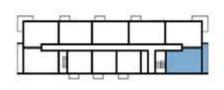
These layouts are not to scale, provide approximate measurements and are indicative only. Dimensions, which are taken from the indicated points of measurements, are for guidance only and are not intended to be used for carpet sizes, appliance space or items of furniture. Apartment areas are provided as gross internal areas under the RICS measuring practice. Due to the unique design of these homes, measurements and areas may vary within a tolerance of 5%. Kitchen layouts are indicative only and are subject to change.

KEY

- **C** Cupboard
- **U** Utility cupboard
- 🔀 🛛 Provision for
- washer/dryer
- **W** Built-in wardrobe – Indicative wardrobe
- position
- ◄► Measurement points

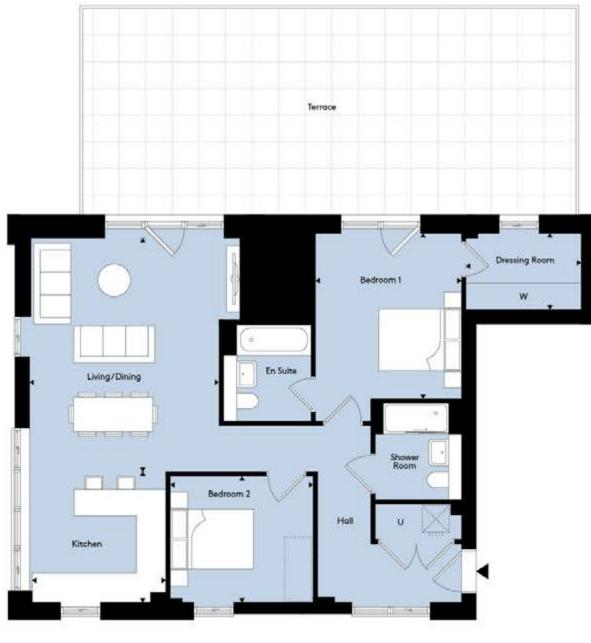


2ND - 6TH LEVEL



7.7.2

TOTAL AREA: 83.6 SQ. M. 900 SQ. FT.



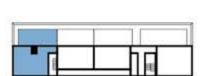
DIMENSIONS

Kitchen	3.09 m x 2.98 m
Living/Dining	5.32 m x 4.33 m
Bedroom 1	3.78 m x 3.34 m
Dressing Room	2.65 m x 1.75 m
Bedroom 2	3.26 m x 2.88 m





7TH LEVEL



-N

These layouts are not to scale, provide approximate measurements and are indicative only. Dimensions, which are taken from the indicated points of measurements, are for guidance only and are not intended to be used for carpet sizes, appliance space or items of furniture. Apartment areas are provided as gross internal areas under the RICS measuring practice. Due to the unique design of these homes, measurements and areas may vary within a tolerance of 5%. Kitchen layouts are indicative only and are subject to change.

KEY

- **C** Cupboard **U** Utility cupboard
- 🔀 Provision for
- washer/dryer **W** Built-in wardrobe
- Indicative wardrobe position
- ◄► Measurement points

2 BEDROOM APARTMENT

7.7.1

TOTAL AREA: 85.8 SQ. M. 924 SQ. FT.



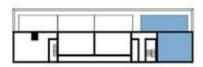
DI	М	E	N	S	0	Ν	s
		_	•••	-	• •	•••	-

Kitchen	4.71 m x 2.70 m	15' 5'' x 8' 10''
Living/Dining	5.48 m x 4.03 m	18' 0'' x 13' 3''
Bedroom 1	3.23 m x 3.02 m	10' 7" x 9' 11"
Bedroom 2	3.88 m x 2.90 m	12' 9'' x 9' 6''

These layouts are not to scale, provide approximate measurements and are indicative only. Dimensions, which are taken from the indicated points of measurements, are for guidance only and are not intended to be used for carpet sizes, appliance space or items of furniture. Apartment areas are provided as gross internal areas under the RICS measuring practice. Due to the unique design of these homes, measurements and areas may vary within a tolerance of 5%. Kitchen layouts are indicative only and are subject to change.

84

7TH LEVEL



KEY

- **U** Utility cupboard Provision for

- washer/dryer
- **W** Built-in wardrobe
- Indicative wardrobe
- position
- ◄► Measurement points





NATURE AND BIODIVERSITY

Parkland, trees, flowers, ponds, hedges, gardens-these are the fundamentals of a thriving natural environment that can be enjoyed by everyone. They are all part of our commitment to net biodiversity gain on our developments. In addition to the feature lake, within and around Bankside Gardens we have created natural habitats, including extensive living roofs, which will encourage wildlife to flourish.

WASTE AND RECYCLING

We actively encourage all residents to reduce their waste wherever possible. In addition to external recycling bins, we provide integrated recycling bins in kitchens to make it easier to separate and recycle waste.

WATER EFFICIENCY

Our homes are designed to high water efficiency standards and are fitted with dual flush WCs, low-flow taps and showerheads which use less water without compromising convenience and comfort. The development will also feature a rainwater harvesting system, which will be used to irrigate landscaped areas.

SUSTAINABILITY

SUSTAINABILITY IS FUNDAMENTAL TO ST EDWARD'S ETHOS

In simple terms, we want to ensure the long-term health, wellbeing and prosperity of people and the planet. There are a range of ways we are managing and minimising the environmental impact of our operations and delivery of homes and communities. These are the initiatives we have implemented at Bankside Gardens.

Lifestyle imagery is indicative only.





ENERGY EFFICIENCY

Efficient use of electricity and gas helps lower fuel bills and reduces carbon emissions. Our homes have been designed to use less energy than a standard home. They have enhanced levels of thermal insulation and airtightness. All lighting is low energy and kitchens are fitted with low energy efficient appliances.

NOISE REDUCTION

We can't eliminate noise, but we consider the impact of noise in the design of our homes. We consider external noise, such as from nearby roads, and internal noise including the transfer between rooms and floors. We incorporate measures to reduce the different types of noise wherever possible to create a quieter environment.

LOCAL AIR QUALITY

It is hard to avoid polluted air, particularly in our cities. Throughout Bankside Gardens we have planted trees, shrubs and flower beds to help create a cleaner air environment.

SUSTAINABLE TRANSPORT

Forthcoming Reading Green Park railway station and new local bus routes provide on-site access to Reading. Cycle paths and the provision of communal electric vehicle chargers encourage the use of sustainable methods of transport, to help reduce air pollution around the development and the wider area. This active method of transport also helps encourage healthier lifestyles.

STEWARDSHIP

Maintaining our communal open spaces and facilities in perpetuity is an important benefit to the whole community. We work with residents to ensure the development remains in pristine condition. A community plan is also in place for Bankside Gardens, which focuses on bringing residents together through social events and community initiatives.

FUTURE-PROOF DESIGN

From the early stages of design, we assess how our homes will stand up to the future effects of climate change, such as how they will be affected by higher summer temperatures, periods of drought, or more extreme rainfall. We are constantly researching how we can ensure our homes and developments are more resilient to these extremes to understand what new innovative technologies we should use in our future designs.

DESIGNED FOR LIFE

AT ST EDWARD, WE ARE COMMITTED TO CREATING GREAT PLACES WHERE PEOPLE LOVE TO LIVE, WORK AND RELAX

Where the homes are light-filled, adaptable and finished to very high standards. Where carefully planned public areas enhance wellbeing and quality of life for residents and visitors. Where people feel a sense of community.

CUSTOMERS DRIVE ALL OUR DECISIONS

We achieve that by putting our

customers at the heart of everything we do. First, we strive to understand what our customers want and need - well-built homes, in a pleasant and safe neighbourhood, with plenty of amenities and good transport connections. Then we apply that understanding to all our planning and design decisions.

And for every new development, we challenge ourselves to go further, to improve and innovate, ensuring we satisfy the real needs of our customers in inspiring and sustainable ways.

CHOICE AND DIVERSITY

No two St Edward customers are the same, so we aim to offer a wide choice of property location, size and type. From central London to major towns and cities; from market towns to rural villages, countryside to the coast – we build in locations our customers love. And whatever home you are looking for, whether that's a city penthouse, a modern studio apartment or traditional family home, you will find the perfect fit for your lifestyle.

QUALITY FIRST TO LAST

Quality is the defining characteristic of St Edward developments, right down to the very last detail. We choose our locations, style of homes, construction practices, materials and specifications with great care. When you buy a new home from St Edward you can be safe in the knowledge that it is built to high standards of design and quality, has low environmental impact and that you will receive a professional, efficient and helpful service from us. For extra peace of mind, all new properties come with a 10-year NHBC build warranty.

GREEN LIVING

For St Edward, sustainability isn't simply the latest buzzword. We are committed to creating a better environment within our developments and in the areas that surround them. That's why we build on brownfield sites whenever we can, bringing new life to disused and unloved spaces. We take care to protect the natural environment and enhance biodiversity. All our homes are designed to reduce water and energy consumption, and to enable residents to recycle waste.

ISE INTERNAL INTERNAL

COMMITMENT

future too.

TO THE FUTURE

When we plan a development, we take

we create can thrive in years to come.

are located, through intelligent design,

Our aim is to permanently enhance

the neighbourhoods in which they

quality landscaping, sympathetic

architecture or restoration, and high

standards of sustainability. We don't

just build for today; we build for the

a lona-term view of how the community



St Edward complies with the Consumer Code for Home Builders which ensures that home buyers are treated fairly, know what service levels to expect, are given reliable information upon which to make their decision and know how to access fast, low-cost dispute resolution arrangements if they are dissatisfied.



Proud members of the Berkeley Group of companies











TRANSFORMING TOMORROW

OUR VISION 2030

At Berkeley Group our passion and purpose is to build quality homes, strengthen communities and improve people's lives. We are innovating, pushing boundaries and taking action to ensure we have a long-term, positive impact that is good for our customers, the communities we touch, our business and the world around us.

We transform underused sites into exceptional places and we're also transforming the way we work; embracing technology and raising standards, as we continue to deliver an outstanding customer experience and create high-quality homes that delight our customers.

Our Vision 2030 is our 10-year plan which sets out how we will achieve this.



TRANSFORMING PLACES Working with local people and partners we create welcoming and connected neighbourhoods where you can be proud to live.



TRANSFORMING NATURE Creating beautiful places with habitats that help nature to thrive, meaning that every site is left with more nature than when we began.





otography of Green Park Village and lifestyle imagery is







TRANSFORMING LIFESTYLES

Taking action on climate change and giving you ways to live more sustainably. We're building efficient homes that use less energy over their lifetime, with sustainable travel choices on the doorstep.





TRANSFORMING FUTURES

Helping people to reach their potential through apprenticeships and training, and programmes supported by the Berkeley Foundation.

Please scan this QR code for more information on how we are TRANSFORMING TOMORROW




WHAT IS MYHOME PLUS?

MyHome Plus is a new online service designed to help you manage buying your new home at any time in any place.

BUYING PROCESS

This is a step-by-step guide to the Buying Process from reservation through to completion, moving in and warranty. At each milestone, the Buying Process section advises on the next steps so that you can be absolutely clear on your current position and what to expect next.





1. FILING CABINET

In the filing cabinet section you can access documentation relating to your new home immediately at your own convenience.

2. MEET THE TEAM

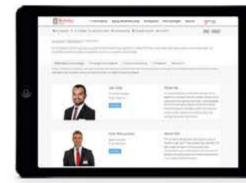
This section provides an introduction to the team that will be working with you throughout your journey and details their individual roles. You can e-mail any member of the team directly via this section.

3. OPTIONS & CHOICES SELECTION

We are able to offer some choices on certain internal finishes of your new home. Whether this option is available to you will depend on what stage of construction the property has reached at the time of you making your reservation. See the next steps section for further details on this.

4. CONSTRUCTION PROGRESS

Under this section, regular updates on the construction of your new property will be provided, keeping you up-to-date on the progress on site and the local area. Your Customer Relations Manager will issue regular updates and photographs to this section throughout your journey.



B

NEXT STEPS

1. GETTING STARTED

Your Sales Consultant will send you a link that you will need to activate to access MyHome Plus. The link will require you to set a password for access. Please note that for data protection reasons, the link is only valid for 24-hours. You are required to validate your account and change your password within 24-hours of receiving the e-mail, in order to access your personal property information and updates.

2. INTERIOR SELECTIONS

Customer Relations will then be in touch to invite you in to our Showhome to view the interior selections available for the internal finishes that you have an option to select. If you cannot make it to the appointment, the options can be discussed over the telephone and selected via MyHome Plus. Customer Relations will need to receive your choices selection by the deadline date, which will be given in advance.



Sign in by visiting BerkeleyGroup.co.uk/my-home/sign-in or scan the QR Code on your smartphone



CONTACT US

Call: 0118 402 3530 E-mail: BanksideGardens@StEdward.co.uk Visit: BanksideGardens.co.uk

Sales & Marketing Suite 9 Sunapee Road, Green Park, Reading, Berkshire RG2 6BN



The information in this document is indicative and is intended to act as a guide only as to the finished product. Accordingly, due to St Edward's policy of continuous improvement, the finished product may vary from the information provided. These particulars should not be relied upon as statements of fact or representations and applicants must satisfy themselves by inspection or otherwise as to their correctness. This information does not constitute a contract or warranty. The dimensions given on plans are subject to minor variations and are not intended to be used for carpet sizes, appliance sizes or items of furniture. Bankside Gardens, The Waterside Collection, No. 2, No. 3 & No. 7 are marketing names and will not necessarily form part of the approved postal address. Computer Generated Images and photography are indicative only. G259/05CA/0822

Planning permission 10/01461/OUT (Phase 6b) and 171019 (Phase 6b) (Reading Borough Council). Through the purchase of an apartment at Bankside Gardens, the buyer is acquiring an apartment with a 999 year leasehold starting from 1st January 2016. Purchasing uncompleted properties situated outside Hong Kong is complicated and contains risk. Applicants should review all relevant information and documents carefully before making a purchase decision. If in doubt, please seek independent professional advice before making a purchase decision.



A joint venture company owned by Designed for life

Å

-

11

1

iii

-

6

X * *

副前

N